

2018-19 MID-YEAR BUDGET BRIEFING

Tom Wolf
Governor

Randy Albright
Secretary of the Budget

December 11, 2018



SCHOOLS THAT TEACH • JOBS THAT PAY • GOVERNMENT THAT WORKS

2018-19 ENACTED FINANCIAL STATEMENT

	2016-17 <u>Actual</u>	2017-18 <u>Revised</u>	2018-19 <u>Enacted</u>
Beginning Balance	\$ 1,991	(1,539,333)	22,362
Adjustments to Beginning Balance	3,150	15,000	(65,100)
Official Estimate	31,669,000	34,566,948	33,974,800
Refunds	 (1,350,000)	(1,339,000)	(1,359,000)
Total Revenue	30,324,141	31,703,615	32,573,062
Prior-Year Lapses	78,313	289,168	150,100
Funds Available	30,402,454	31,992,783	32,723,162
Enacted Expenditures	31,941,787	32,011,101	32,714,991
Supplemental Appropriations	-	(15,042)	-
Current-Year Lapses	-	(48,000)	-
Total Expenditures	31,941,787	31,948,059	32,714,991
Preliminary Balance	(1,539,333)	44,724	8,171
Transfer to the Rainy Day Fund	-	(22,362)	(4,086)
Ending Balance	\$ (1,539,333)	22,362	4,085
Cumulative Rainy Day Fund Transfer	 	(22,362)	(26,448)



CURRENT-YEAR REVENUE COLLECTIONS

- Tax revenue growth in the prior fiscal year was 4.1%, or \$1.25B
- Fiscal year-to-date tax collections are 8.2%, or \$913M, above prior year
- Core taxes showing strong growth
 - Corporate Net Income Tax 32.8% higher
 - Sales Tax 8.9% higher
 - Closing tax loopholes for digital downloads and marketplace sellers has maximized collections
 - Personal Income Tax Withholding 3.5% higher





2018-19 GENERAL FUND TAX REVENUE COLLECTIONS THROUGH NOVEMBER

	<u>E</u>	stimated	<u>Actual</u>	<u>\$ I</u>	<u>Difference</u>	% Difference	
Corporation Taxes	\$	872.4	\$ 1,079.5	\$	207.1	23.7%	
Consumption Taxes		5,265.9	5,396.6		130.7	2.5%	
Sales & Use - Non-Motor		3,950.8	4,052.8		102.0	2.6%	
All Other		1,315.1	1,343.7		28.6	2.2%	
Other Taxes		5,699.9	5,627.0		(72.9)	-1.3%	
PIT Withholding		4,221.4	4,170.0		(51.4)	-1.2%	
PIT Non-Withholding		761.5	741.9		(19.6)	-2.6%	
All Other		717.0	715.1		(1.9)	-0.3%	
Total Tax Revenue:	\$	11,838.2	\$ 12,103.1	\$	264.9	2.2%	

Note: Dollar amounts in millions.

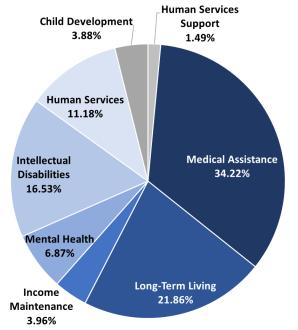


SCHOOLS THAT TEACH • JOBS THAT PAY •

POTENTIAL 2018-19 SUPPLEMENTAL NEEDS

- Department of Human Services
 - Long-term living costs increasing
 - Managed Care oversight helps to control costs
 - CHC implemented in SW PA in January 2018 with expansion into SE PA in January 2019



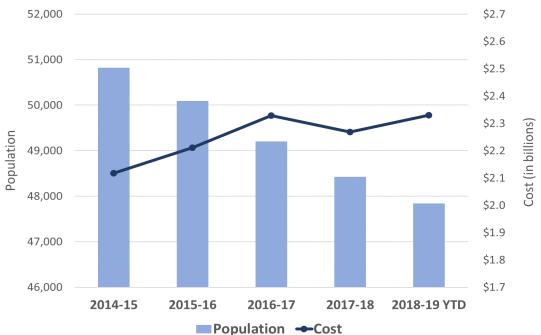




POTENTIAL 2018-19 SUPPLEMENTAL NEEDS

- Department of Corrections
 - Overtime costs increased significantly in the current year due to institution lockdowns and the transition of inmates to SCI Phoenix
 - Population has declined by more than 3,400 since January 2015



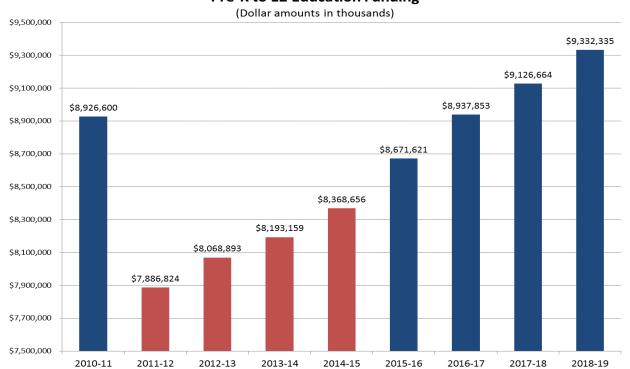


HISTORIC INVESTMENTS IN EDUCATION

- Nearly \$1.1 billion increase in education funding over four years:
- \$633M in basic education funding
- \$115M for early childhood education
- \$90M in special education funding
- \$48M for early intervention

- \$129M for PASSHE and state-relateds
- \$23.4M for Community Colleges
- \$30M for CTE and PAsmart
- Enacted fair funding formula

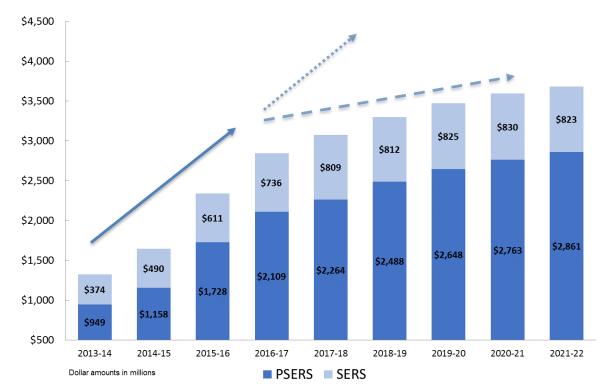




PENSION CONTRIBUTIONS

- Fully funding actuarily required contributions
- New employee benefit plans beginning in 2019 reduce employer risk
- Act 5 Commission scheduled to outline steps to cut fees

SERS and PSERS Contributions - General Fund Share



SCHOOLS THAT TEACH • JOBS THAT PAY • GOVERNMENT THAT WORKS

GOVERNMENT THAT WORKS

- Combatting the heroin and opioid abuse epidemic:
 - Increased access to Naloxone, expanded specialty drug courts, continued funding for 45 centers of excellence
- Providing services to 6,800 additional children on the child care waiting list
- 7,900 additional individuals with ID/autism served in the community
- Medicaid Expansion:
 - Reduced uninsured from 14% to 5.5%
 - Decreased annual costs by \$700M

SCHOOLS THAT TEACH • JOBS THAT PAY • GOVERNMENT THAT WORKS

GAMING EXPANSION

(dollar amounts in millions)

General and Property Tax Relief Funds

Source		20	17-18	2018-19	
iGaming		\$	-	\$	117.9
Loan Repayments		\$	16.6	\$	15.1
Category 4/Satellite Slots		\$	127.0	\$	-
Category 3 Additional Slots/Table Games		\$	-	\$	4.2
Airport Gaming (Tablets)		\$	-	\$	-
Patron of Amenities		\$	1.0	\$	-
Fantasy Sports		\$	0.2	\$	6.7
VGTs		\$	0.5	\$	1.2
Sports Wagering		\$	-	\$	81.2
GEDTF		\$	12.0	\$	12.0
Change of Ownership Fees		\$	-	\$	8.9
	TOTAL	\$	157.3	\$	247.2

Total Impact

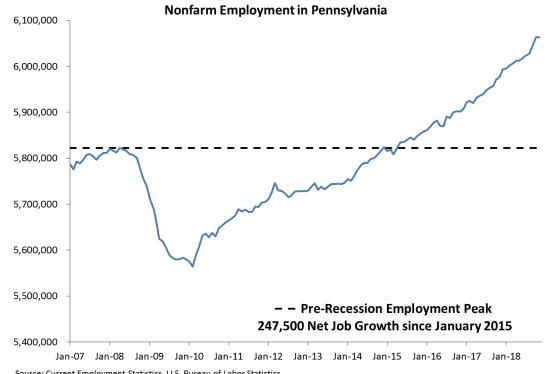
	TOTAL INADACT	<u>۲</u>	150.3	<u>۲</u>	210.0
Property Tax Relief Fund Impact		\$	-	\$	17.4
Lottery Fund Impact		\$	1.9	\$	70.8
General Fund Impact		\$	157.3	\$	229.8



INVESTMENTS TO CREATE JOBS

- Eliminate Capital Stock and Franchise Tax
- Manufacturing PA
- Permitting Reform

- One-Stop Shop for Business
- Middle Class Task Force
- PAsmart Initiative



GOVERNOR WOLF

PENNSYLVANIA ECONOMIC FORECAST

Economic Variable	2018	2019	2020
GDP	4.7%	4.7%	4.0%
Consumer Price Index	2.2%	2.5%	1.8%
Personal Income	3.8%	4.0%	4.2%
Unemployment Rate	4.4%	3.7%	3.6%

Note: Represents the annual percentage growth rates, except for the unemployment rate.

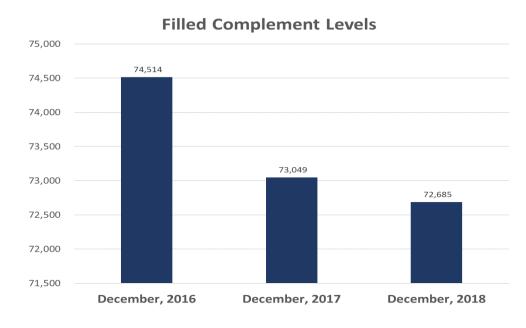
Source: IHS Markit, November 2018





PROTECTING TAXPAYERS BY CREATING EFFICIENCIES

 Complement reductions of more than 1,800 filled positions, reducing total complement to less than 72,700 positions



- Restructured HR & IT service delivery and consolidated administrative functions among health and human service as well as criminal justice agencies
- Civil Service Reform takes effect this month



2019-20 SPENDING CONCERNS

- Higher FMAP rates increasing human services costs
- Current labor contracts expire next year
- Pending litigation creates uncertainty, including Turnpike payments for transit programs
- PHEAA reserves diminishing, shifting scholarship costs to General Fund
- Motor License Fund cap on State Police spending

December 2018



SECOND-TERM BUDGET PRIORITIES

- Education progress through sustained investment
- Implement Ready to Start Task Force recommendations to address health, human services, and education policy for infants and toddlers
- Create a fairer, more competitive business tax climate
- Reduce or restrain state spending to balance budgets and build Rainy Day Fund reserves

