

Manual Commonwealth of Pennsylvania Governor's Office

Manual 110.01 Amended – 2024-25 Budget Instructions

Date:

August 15, 2023

By Direction of:

Uri Z. Monson, Secretary of the Budget

Contact Agency:

Governor's Budget Office Telephone 717.787.2542

Manual 110.01, Budget Instructions, issued by the Governor's Budget Office, provides detailed instructions to state agencies on how to prepare and submit their 2024-25 agency budget requests.

Agency heads, program managers, policy directors, and fiscal officers should closely coordinate the development of their agency budget request with the Governor's Budget Office and the Governor's Policy Office to align the request with the Governor's overarching policy goals and objectives. All data and analysis required to adequately explain and support requests must be included.

As we plan for the 2024-25 fiscal year, agencies should continue to prioritize sound budget planning. It is important for all departments to continue to think critically about the services they provide, and how we can collectively achieve additional efficiencies without compromising the Commonwealth's core responsibilities to residents.

Guidelines for 2024-25 include:

- Agency budget submissions should <u>only</u> contain cost to carry budget requests. The Governor's Office, Governor's Budget Office and Governor's Policy Office will work with agencies through the budget preparation process to determine where Program Revision Requests and initiatives will be included.
- As noted above, agencies should use their agency performance reports to carefully evaluate and review existing programs to ensure that they continue to serve an important purpose and consider phasing out programs which are duplicative or no longer serve their purpose.

All 2024-25 budget submissions must be prepared in accordance with the instructions provided in this manual. This manual should be reviewed carefully to ensure that budget preparers have a thorough understanding of what is required to complete the submission.

The Governor's Budget Office will provide instructions on the Office of the Budget intranet website. Business Planning and Consolidations (BPC) input forms will be made available to agency staff mapped to budget preparation roles. Agencies must make every effort to meet the deadlines specified on the Budget Submission Calendar in *Manual 110.01*, *Budget Instructions*. Agencies should contact their budget analyst in the Governor's Budget Office, Bureau of Budget Analysis, when the BPC version and supporting information are completed and ready for submission.

Electronic copies of the agency budget request must be sent to: <u>RA-OBAGENCYSUBMISSON@pa.gov.</u>



2024 – 2025 BUDGET INSTRUCTIONS

Governor's Budget Office Office of the Budget

M110.1

August 2023

TABLE OF CONTENTS

Glossary of Terms General Rules of Budget Preparation Budget Request – Presentation Order Budget Submission Calendar Electronic File Names (Table A & Table B) Budget Forms (Table C) AGENCY SUMMARY	5 8 9 .10 .12
Budget Request – Presentation Order Budget Submission Calendar Electronic File Names (Table A & Table B) Budget Forms (Table C)	8 9 .10 .12
Budget Submission Calendar Electronic File Names (Table A & Table B) Budget Forms (Table C)	9 .10 .12
Electronic File Names (Table A & Table B) Budget Forms (Table C)	.10 .12
Budget Forms (Table C)	.12
AGENCY SUMMARY	16
Agency Cover Page	.17
Transmittal Statement	.18
Agency Statement / Agency Requested Budget Narrative	.19
Agency Organization Chart	.20
Table of Contents	
Summary by Fund and Appropriation	
Authorized and Filled Complement Summary	
APPROPRIATION DETAIL	.26
BudgetPrep CI (Commitment Item) Planning – Input Instructions	
BudgetPrep Complement Planning – Input Instructions	
Salary Adjustment/General Salary Increase Factors (Table D)	.31
Employee Benefits (Table E)	
Other Personnel Costs (Table G)	
BudgetPrep Distribution – Input Instructions	
Profile	
ASUM Oper Tab	.38
ASUM G&S Tab	
Commitment Item Summary	.40
Complement Planning Summary Report – Instructions	.41
New Position Report	.42
Institution Workbook	.44
SPECIAL FUNDS AND RESTRICTED ACCOUNTS APPENDIX (if applicable)	.46
OTHER SEPARATE SUBMISSIONS (if applicable)	.49
BudgetPrep Verification Checklist	.50
Request for Approval of Federal Funds (RAFF)	.52
Governors Executive Budget Book Subcategory Narrative(s)	.53
Capital Budget	54
Defense in Marcon Index Barrier	.04
Performance Measures Instructions	
	Retirement Rates (Table F)Other Personnel Costs (Table G)



INTRODUCTION

This section presents some terms, rules, basic submission instructions, and summaries of the BudgetPrep Input Forms and BudgetPrep Reports.

1

GLOSSARY OF TERMS

AGENCY PROGRAM PLAN (APP) – A document consisting of program and financial information projected over a five-year period. It thus serves as the agency input into the Commonwealth program plan.

ANALYSIS FOR OFFICE (AO) - SAP software that the Commonwealth uses for Business Warehouse reporting.

APPROPRIATION - Represents an enacted, appropriated, or other source of funding required for budgeting and monitoring. Budget authority or monitoring occurs at the appropriation level. This is a five-digit number that is derived from the first five digits of a fund.

Appropriations are assigned to a ledger based on the type of activity and/or funding source.

Types of Ledgers

- Ledger 1 State Funds Appropriated by Legislation
- Ledger 2 State Executive Authorizations
- Ledger 3 Continuing Appropriation
- Ledger 4 Restricted Receipt
- Ledger 5 Non-Budget Disbursement Symbol
- Ledger 6 Restricted Revenue
- Ledger 7 Federal Appropriation by PA Legislature
- Ledger 8 Federal Executive Authorization Subgrants and Carry-Overs

BUDGET PREPARATION (BudgetPrep) – Budgeting and planning software that the Commonwealth uses for budget preparation and rebudget.

BUDGET TYPE – A term used to describe the components of various funding sources and status of the funding sources that determine the total funds available for each Commonwealth appropriation or executive authorization. Budget types include:

• 9999 – Default type – Represents the amounts, prior to distribution, that are budgeted in the Complement and CI Planning Input Forms. Users must "distribute" amounts shown in the 9999 columns based on how the costs are funded/paid.

• 1000 – Appropriation or Executive Authorization – The amount provided in an enacted appropriation bill or executively authorized and issued in an approved expenditure symbol notification (ESN).

• 2000 – Augmentations – The amount made available in an approved allocation or allocation amendment to supplement an appropriation or executive authorization from non-federal sources. Examples include interagency billings or fees which are credited to a specific appropriation.

• **3000 – Federal Transfers** – The amount of expenditures anticipated to occur in the state appropriation or executive authorization in the first instance and then transferred to a related federal appropriation or executive authorization via a 92-commitment item.

• 4000 – Non-Federal Transfers – The amount of expenditures anticipated to occur in the state appropriation or executive authorization in the first instance and then transferred to another state appropriation or executive authorization, or other non-federal funds source within the same or a different Commonwealth fund via a 92-commitment item.

BUDGET VERSION – Alternate drafts of the budget. Each budget version is a complete budget. For Budget Request, Agencies work in Budget Version 010 and copy to 040 once all updates have taken place and the Budget Request is ready for submittal. A budget version is a three-digit number.

BUDGET YEAR/FISCAL YEAR – Reflects the ensuing fiscal year of enactment. Agencies will only have access to the applicable year. The budget year/fiscal year is a four-digit number.

BUSINESS AREA – Commonwealth agency.

COMMITMENT ITEM – Used to classify the type of budgeted revenues and expenditure and to detail the balances for each fund in the FM module within the SAP software. Certain budget preparation information is provided based on commitment items. A commitment item hierarchy is used to roll expenditure details up to higher level categories.

Commitment Item Hierarchy – High Level Examples

- 4XXXXXX Revenue
- 61XXXXX Personnel
- 63XXXXX Operational
- 64XXXXX Fixed Assets
- 66XXXXX Grants
- 69XXXXX Non-Expense Items
- 92XXXXX Admin Transfers

COMMONWEALTH PROGRAM PLAN (CPP) – The aggregation of all the APPs within the framework of the Commonwealth's program structure.

CURRENT COMMITMENT – Current level of services. When used in projecting costs, the future cost consequences of current program policy. The BudgetPrep system refers to this as "cost to carry."

DECISION PACKAGE – A related set of proposed expenditures designed to fund current programs, projects, and activities or new or substantially changed programs, activities, and projects. A decision package can include entire SAP funds (appropriations) or a subset of an SAP fund. Current decision package types include cost to carry packages (CTC), program revision request packages (PRR), and initiative packages (INIT). Program revision request packages and initiative packages are assigned unique numbers.

The CTC decision package number is 000000001 (that's 9 zeroes followed by the number 1). It is comprised of complement data as of specific date determined by GBO along with commitment item data from a recent version.

To create a PRR or INIT decision package, please follow guidance from GBO for that given cycle as instructions could change year over year.

FUNCTIONAL AREA - Commonwealth programs, program categories, and program subcategories.

FUND – Represents the lowest level source of funding required for budgeting and monitoring. It is generally equivalent to an appropriation when the last three digits of the ten-digit fund code are zeros. If the last three digits are other than all zeros, a lower level of detail is indicated. A fund is 10-digit number.

• Sending Fund – (only relevant in the Distributions forms) Represents the source fund for distributions. Receiving funds and sending funds must match for appropriated distributions, augmented revenues, federal distributions, and state distributions. The one exception is direct charges where you can use a different receiving fund with a budget type 1000. A sending fund is a 10-digit number.

FUNDS CENTERS – Represents the organizational areas of responsibility for budgetary monitoring and reporting. Funds Centers are in a standard hierarchy and roll up to a business area (BA). Most input forms require a unique funds center for entry. A funds center is a 10-digit number.

• Sending Funds Center – (only relevant in the Distributions forms) Represents the source funds center for distributions. A sending funds center is a 10-digit number.

FUND TYPE – An independent fiscal and accounting entity comprising a source of money set aside by law for the purpose of carrying out specific activities in accordance with special regulations, restrictions, or limitations. A fund is created by legislation. The General Fund is the fund from which most state programs are financed.

GOAL – A goal is a desired state of affairs based upon current knowledge and values. It is timeless in the sense that as achievement approaches, goals tend to be restated at a higher level of aspiration or new goals are projected. Goals reflect the basic values of our society and are, therefore, always culture bound and subjective.

INITIATIVE – (See also definition of Program Revision Request.) Changes in program purpose, level, or activity as the result of changes in policy, statute, regulation, or court direction that result in dollar increases or decreases too low to require submission of a program revision request (i.e., less than \$200,000 or 15 percent of an appropriation, whichever is greater) are identified as initiatives. Proposed improvements should be included. Cost increases to operate an existing program without change in policy, law, or regulation (such as increased fuel costs at an institution or increased rental costs for regional offices) are current commitment costs and are not identified as initiatives.

OBJECTIVE – A statement of program purpose in terms of desired accomplishments that can be measured.

PAY SCALE GROUP – Pay range.

PAY SCALE LEVEL – Pay step.

PAY SCALE TYPE – Pay schedule.

PROGRAM – A general term applied to any level of program aggregation defined in the APP. Included are the Commonwealth program, the program category, and the program subcategory.

PROGRAM CATEGORY – The first major subdivision of the Commonwealth program. The program category is defined in terms of desired substantive goals (e.g., clean air environment).

PROGRAM PERFORMANCE MEASURE – A general term applied to any of the substantive measures found in the agency performance measures submission.

PROGRAM POLICY GUIDELINES (PPGs) – Issued by the Governor, the program policy guidelines identify those problems confronting the Commonwealth that are of major concern. The guidelines initiate the budget process in that they ask for a preliminary assessment of alternative program changes that respond to the Governor's concerns.

PROGRAM REVISION REQUEST (PRR) – (See also definition of Initiative) Changes in program purpose, level, or activity as the result of changes in policy, statute, regulation, or court direction. It is considered a PRR when an increase or decrease of more than 15 percent and that 15 percent exceeds \$200,000, anything less than that is considered an Initiative.

PROGRAM STRUCTURE – The means that are employed to organize activities within a framework of goals and objectives so that organizations can be reviewed for decision purposes within the appropriate program context.

GENERAL RULES OF BUDGET PREPARATION

1. The development of a budget request that represents the best planning efforts of an agency and is not simply an inflated version of last year's budget requires coordinated information from the Governor's office, the agency head, and agency program managers.

The steps shown below are suggested as a guide to important interacting points in budget preparation. It is not necessary for an agency to follow these procedures precisely; however, it is important that the flow of information and policy be transmitted effectively to all program managers for the preparation of their budget requests.

Agency senior management should make program managers aware of the Governor's latest policy guidance and seek responses to the specific problems that the Governor wishes to highlight. Responses to the policy guidance should be reflected throughout the budget request where appropriate, reviewed by the agency head, and sent to the secretary of the budget as part of the budget request.

Each agency head should provide policy guidelines to program managers by selecting subcategories that should receive attention because of effectiveness, need or demand, or administration policy. In this way, an agency head indicates those programs that are to be emphasized or deemphasized in the agency budget request.

Program planners may notify appropriate bureaus of the changes in type or level of activities that should take place to support agency policy.

The result is a budget request for resources to fund current programs. Budget request details are entered in BudgetPrep via several input forms for complement and commitment items.

- 2. Official Budget Schedules All budget requests are to be submitted using BudgetPrep or in the formats shown in this manual. The specific BudgetPrep input form instructions are included in the BudgetPrep user's guide found on the Office of the Budget intranet website <u>Budget and Rebudget Submissions</u> and on the OB website <u>Budget Instructions & Agency Templates (pa.gov)</u>. Copies of certain AO reports are to be included in the agency budget request as noted in Table C Budget Forms.
- 3. Commonwealth funds to be included All expenditure symbols, (appropriations, executive authorizations, augmentations, restricted receipts, restricted revenues, and non-budgeted ledger 5 accounts) are to be included in budget preparation. Only expenditures from the General (001), Lottery (002), and Motor License (010) funds shall be entered as state funds (source of funds S). Other special funds, restricted receipts and revenues that are not appropriated, and non-budgeted (ledgers 4, 5 and 6) shall be entered as other funds (source of funds O). Funds that augment state funds shall be entered as augmentations (source of funds A). All funds from federal sources, including subgrants from other agencies, are to be entered as federal funds (source of funds F). Appropriations and executive authorizations from restricted receipt and restricted revenues are shown as source of funds R (ledgers 16 and 26).
- 4. **Agency Head Responsibility** Budget preparation is the responsibility of the head of each agency.
- 5. **Method of Preparation** Preparation of a budget should begin with program decisions at the subcategory level and, if the agency chooses, proceed to the organization element level, where appropriation and organization contributions to elements are determined and documented. Financial data is entered in BudgetPrep input forms at commitment item level 3 and funds center level 3.

- 6. **Levels of Presentation** Financial data is presented by appropriation (SAP fund) and aggregated to the agency and the Commonwealth levels. The Summary by Fund and Appropriation (SFA) summarizes all agency appropriation information. In BudgetPrep commitment item planning information is entered at commitment item level 3 and funds center level 3 and rolled up in certain reports. Small amounts may be combined and entered as a consolidated amount.
- 7. **Thousands Only** In furnishing dollar amounts on all submissions, ensure that each CI Availability Control Level (e.g. 6300000) within each fund is rounded to the nearest thousand. If the automated rounding function is not available in the BudgetPrep system for personnel costs, a manual other adjustment will need to be entered at fund level to meet this requirement.
- 8. **Identifying Data in Workbooks** Identifying data is entered on appropriation profile forms in workbooks or directly in stand-alone forms. Use appropriation (SAP account code) symbols as they appear in the latest Status of Appropriations or the latest ESN letter. If no symbol number has been assigned, a temporary symbol number will be assigned for the agency's use. File names are to be entered on the computer forms. See the File Names page for instructions.
- 9. **Table of Contents** A table of contents is to be provided in all submissions to facilitate use of the request package. All pages should include a page number at the bottom.
- 10. **Sequence of Presentation** The proper sequence of schedule presentation is indicated on the Budget Request Presentation Order section of this document. Number all pages. Group pages in the presentation by fund type and then by appropriation (first 5 digits of the SAP fund). For all subcategories show program source of funds, program analysis, and appropriation detail for subcategory A, then B, then C, etc. Group all program measures together after the last subcategory.
- 11. **Capital Expenditures** Specific instructions are found in the "Other Separate Submission Section V" of these instructions.

12. Definition of Years

- A. **Actual Year** Includes all expenditures, encumbrances, and available balances minus augmentations chargeable to that fiscal year as reflected in the June 30 Status of Appropriations AO Report, including any supplementals enacted after June 30. For non-appropriated and non-executively authorized restricted receipts and restricted revenues, use expenditures only. (Prior actual data follows the same definitions. Generally, the prior actual should agree with the amounts shown in the actual column of the latest Governor's Executive Budget.) Actual year information will appear in BudgetPrep input forms but will be queried from June 30 current budget amounts. If other adjustments are needed, consult with your GBO analyst.
- B. **Available (Current) Year** Is consistent with the approved rebudget. Will include amounts appropriated to date or, if an item has not yet been acted upon by the General Assembly, either the amounts estimated in the Governor's Executive Budget for the current year or in the case of federal funds, the best estimate currently available. When a lump sum for future distribution has been appropriated for such costs as employee benefit increases and general salary increases, generally the actual or estimated distribution amount should be included in the available year. For non- appropriated and non-executively authorized restricted receipts and restricted revenues use the best estimate of expenditures currently available. Available year information will not appear in BudgetPrep input forms unless the rebudget has been posted to core SAP. Only the adjustments to the available year will be input in the BudgetPrep input forms. If other adjustments are needed, consult with your GBO analyst.
- C. **Budget Year** Reflects the amounts being requested for the ensuing fiscal year.
- D. **Planning Years 1, 2, 3 and 4** Reflects the cost of the budget year request projected into the future and the implementation of legislatively mandated increases that may be effective in a future year but will not anticipate additional executive requests.

- 13. **Bond Funds** Expenditures from the proceeds of bond issues are not to be included in any of the budget schedules with the exception that bond expenditures by the Department of Transportation, Department of General Services, and the Infrastructure Investment Authority should be budgeted under other funds.
- 14. **Appropriation of Federal Funds** On the SFA, federal appropriations and federal executive authorizations will continue to be shown as federal funds with the state appropriation to which they relate. The detail of the individual appropriations will be shown on the summary by fund and appropriation.

For consistency with the treatment of state appropriations, administrative costs should be identified separately from federal funds to be used for grants and subsidies. Do not establish new federal appropriation line items for each additional grant award from the same federal source for essentially the same purpose. For example, if an agency receives several federal grant awards from the Department of Interior for grants for various recreation projects, the grants should be combined into one appropriation.

Agencies are encouraged to maximize the use of direct appropriation of federal funds and minimize the use of federal subgrants between agencies and programs.

15. **Forms** – Electronic budget forms will be available in the BudgetPrep application.

Agencies will be notified when BudgetPrep is available for agency staff mapped to budget preparation roles.

16. **Deadline** – Budget documents are to be submitted electronically to GBO by the specified deadline as indicated on the Budget Submission Calendar page.

<u>No hard copies should be submitted</u>. One (1) complete text searchable PDF document must be submitted through the Outlook resource account named OB, Agency Submissions. All submissions MUST be legible.

BUDGET REQUEST – PRESENTATION ORDER

I. AGENCY SUMMARY

- Agency Cover Page
- Transmittal Statement
- Agency Statement
- Agency Organization Chart
- Table of Contents
- Summary by Fund and Appropriation
- Authorized and Filled Complement Summary

II. APPROPRIATION DETAIL

For each appropriation:

- Profile Tab (Appropriation Description)
- ASUM (OPER and/or G&S)
- Commitment Item Summary
- Complement Planning Summary
- *New Positions
- *Complement Adjustments Worksheet
- *Institutional Workbook

(* if applicable)

IV. OTHER SEPARATE SUBMISSIONS:

BUDGET PREP VERIFICATION CHECKLIST

REQUEST FOR APPROVAL OF FEDERAL FUNDS (RAFF)

GOVERNORS EXECUTIVE BUDGET BOOK SUBCATEGORY NARRATIVE(S)

CAPITAL BUDGET

- New Projects
- Previous Budget Book Projects
- Additional Funds for Itemized Projects

PERFORMANCE MEASURES

• Performance Measure Report

III. SPECIAL FUNDS AND RESTRICTED ACCOUNTS APPENDIX

Special Fund and Restricted Account Financial Statements

PUBLIC RELATIONS EXPENDITURE AND PERSONNEL DATA

- Public Relations Expenditure Report
- Personnel Data Report

A table of contents is to be included. Budget request pages are to be assembled following the order shown above and numbered sequentially at the bottom right of each page. To facilitate completion by section, each section may be numbered separately prefaced by a letter. See sections in the Governor's Executive Budget for an example.

If further instruction is needed on the use of the BudgetPrep software, refer to the BudgetPrep user's guide found on the Office of the Budget intranet website <u>Budget</u> and <u>Rebudget Submissions</u> and on the OB Website <u>Budget Instructions & Agency Templates (pa.gov)</u>.

SUBMISSION CALENDAR

OCTOBER 11, 2023

Budget Request Submission

All Agencies

OCTOBER 18, 2023

Capital Budget All Agencies

Agencies are required to submit Budget Requests electronically. No hard copy should be submitted.

Please save files in PDF format instead of scanning. All submissions must be legible.

Submit one (1) complete text searchable PDF document to the Outlook resource account: OB, Agency Submissions (<u>RA-OBAGENCYSUBMISSON@pa.gov</u>).

Also remember to cc your GBO analyst along with their manager and please include the "Verification" report along with the "New Positions" report (if applicable) in excel format when submitting your PDF file.

All other supporting documentation including but not limited to the individual excel reports that make up your budget request PDF should be sent to your GBO analyst and their corresponding division manager, not the resource account.

If there are updates to submitted requests, a new complete PDF document should be sent to the resource account indicating that the attached document replaces the previous submission. If there is a separate Capital Budget submission, submit as separate PDF document to the same resource account.

Use the agency name, fiscal year and type of request for the submission file names. See examples below:

Community & Economic Development 2024-25 Budget Request.pdf Community & Economic Development 2024-25 Capital Budget Request.pdf

Other Related Due Dates:

OCTOBER 11, 2023	Performance Measures Updates	
	All Agencies	Refer to Performance Plan instructions for submission.
NOVEMBER 6, 2023	Public Relations Expenditures	
NOVEMBER 6, 2023	Public Relations Expenditures All Agencies	Templates and Instructions provided by GBO by October 2, 2023

ELECTRONIC FILE NAMES

For ease of identification of electronic files, file names are to be established.

For example, appropriation level workbooks are to be identified by the following:

- Business area from Table A Appropriation Code with identifier from Table B Budget Period
 - For example, the file name for the Department of Environmental Protection General Government Operations file is 35-10390-2024

Agency Name	Business Area	Agency Name	Business Area	Agency Name	Business Area
Aging		Executive Offices:		Historical and Museum Co	mmission30
Agriculture		Office of Administration		Housing Finance Agency	
Attorney General	14	State Inspector General		Human Services	21
Auditor General		Office of the Budget	81-OB	Infrastructure Investment A	uthority
Banking and Securities	75	Office of General Counsel		Labor and Industry	12
Civil Service Commission		Human Relations Commiss	ion81-PHRC	Lieutenant Governor	
Community and Economic I	Development 24	Council on the Arts	81-ARTS	Liquor Control Board	26
Conservation and Natural F	Resources 38	Juvenile Court Judges Corr	nmission 81-JCJC	Military and Veterans Affair	rs13
Corrections	11	Commission on Crime and	Delinquency81-PCCD	Milk Marketing Board	27
Drug and Alcohol Programs	574	Department of Insurance:		Patient Safety Authority	83
Education	16	Insurance	79A	Public School Employees'	Retirement System72
Emergency Management A	gency31	PA Health Insurance Excha	ange Authority 79E	Public Utility Commission	17
Environmental Hearing Boa	ırd37	Gaming Control Board		Revenue	18
Environmental Protection	35	General Services		State	19
Ethics Commission	40	Governor's Office		State Employees' Retireme	ent System70
Fish and Boat Commission	22	Health		State Police	20
Game Commission	23	Health Care Cost Containm	nent Council 43	Transportation	78
		Higher Education Assistanc	ce Agency 39	Treasury	73

Table A – Business Area

Table B – Naming Convention

Forms	Code	Example
Agency Workbook (Budget Submission)	Business Area – Budget Period (BP)	
Commitment Item Summary Report	Business Area - SAP Appropriation number (5 digits only) - BP	
Complement Planning Summary	Business Area - SAP Appropriation number (5 digits only) + C – BP	
Institution Workbook	Business Area - SAP Fund number (5 digits only) + I – BP	21-10249I-2024
Fund/Account Financial Statement	Business Area – SAP Fund Type code – BP	
Capital – Departmental Summary of Requests	Business Area - CDS- BP	

Forms	Code	Example
New Positions Report	Business Area – NewPos – BP	
Complement Adjustment Worksheet	Business Area – SAP Appropriation number (5 digits only) + CAJV	N – BP35-10390CAJW-2024
Agency Models based on Fund Type	Business Area – SAP Fund Type Code + M - BP	
Agency Models based on Appropriation	Business Area – SAP Appropriation Code + M – BP	35-10390M-2024

BUDGET FORMS (Table C)

The budget will be prepared using BudgetPrep input forms and reports. Also, additional required Excel documents are found on the Office of the Budget intranet website <u>Budget and Rebudget Submissions</u> and on the OB website <u>Budget Instructions & Agency Templates (pa.gov)</u>. The table below lists each form/report required for the budget and/or rebudget and indicates how the form/report is prepared. Use only the forms needed for budget based on the below.

Further guidance is available in the BudgetPrep user's guide, found at the links above. **Before beginning, budget version must be defined by the agency,** decision packages must be created by the agency and requests for new SAP funds must be submitted to the <u>GBO Budget Prep Resource Account</u>.

Input Forms	Budget Prep / Excel (WB)	Tab Names	Budget / Rebudget	Preparation					
I. BudgetPrep Input Forms – CI Planning Input Form									
Commitment Item Planning	Budget Prep - CI Planning	Commitment Item Planning	Budget and Rebudget	Agency prepares. Used to display, in detail, all non-personnel items included in the request year distribution input form.					
Augmentations	Budget Prep - CI Planning	Augmentations	Budget and Rebudget	Agency prepares. Used to display, in detail, the revenue commitment items included in the estimated augmentations in the request year distribution input form.					
		II. BudgetPre	p Input Forms – Com	plement Input Form					
Vacant / LWOP Positions	BudgetPrep - Complement Input	Vacant / LWOP Positions Input Form	Budget and Rebudget	Position data extracted from HR. Agency edits to reflect any adjustments to vacant positions for budget request. Typically, an agency has several people on LWOP every year. If the amount of LWOPs is higher than the average of the previous years, you may fund the LWOPs with salary and benefits. If the number of LWOPs are lower than your average, then fund for benefits only.					
New Positions	BudgetPrep - Complement Input	New Positions Input Form	Budget and Rebudget	Agency prepares only if they are requesting a new OB Authorized positions.					
Complement Adjustments	BudgetPrep - Complement Input	Complement Adjustment Input Form	Budget and Rebudget	Agency enters adjustments against filled, vacant, or LWOPs at the FTE, pay period and/or Salary/Wage amount, and benefits are calculated off the adjustments entered. <i>Agency needs to document all adjustments in the BudgetPrep</i> <i>Complement Adjustments workbook.</i>					
Other Personnel Costs	BudgetPrep - Complement Input	Other Personnel Costs Input Form	Budget and Rebudget	Agency prepares for other personnel costs such as Overtime, Shift Differential, Higher Class Pay, etc.					
Other Adjustments	BudgetPrep - Complement Input	Other Adjustments Input Form	Budget and Rebudget	Agency prepares for commitment item level changes; no benefits will be calculated when using this section. Agency needs to document all adjustments in the BudgetPrep Complement Adjustments workbook.					

Submittal Reports	Budget Prep / Excel (WB)	Tab Names	Budget / Rebudget	Preparation						
	I. Business Area Workbook									
Agency Cover Page	Intranet and OB Website – Agency Excel File	Cover	Budget	Agency prepares.						
Transmittal Statement	Intranet and OB Website – Agency Excel File	Transmittal	Budget	Agency prepares.						
Agency Statement	Intranet and OB Website – Agency Excel File	Statement	Budget	Agency prepares.						
Agency Organizational Chart	Intranet and OB Website – Agency Excel File	Org. Chart	Budget	Agency prepares.						
Table Of Contents	Intranet and OB Website – Agency Excel File	Contents	Budget	Agency prepares.						
Summary by Fund and Appropriation	Intranet and OB Website – Agency Excel File	SFA	Budget	Agency prepares.						
Authorized and Filled Complement Summary	BudgetPrep - AO	BudgetPrep - Reports	Budget	Agency prepares. Report located within Business Warehouse/Budget Preparation/Reports. Use the variant to assist in the population of the prompt screen.						

		II. Co	ommitment Item	n Summary
•		e		hat do not use BudgetPrep can continue to use the Agency Workbook).
Do not hide any tab	s that are not already	hidden in your submis	sion reports.	1
Profile Tab -				Agency prepares.
(Appropriation Description)	BudgetPrep - AO	BudgetPrep - Reports	Budget	This profile must include legal citations from enabling legislation for the appropriation. Areas in green must be entered manually by agency.
				Agency prepares.
ASUM- OPER Tab	BudgetPrep - AO	BudgetPrep - Reports	Budget	Please ensure that all changes from the available year amounts are itemized on the submission. Areas in green must be entered manually by agency.
				Agency prepares.
ASUM- G&S Tab	BudgetPrep - AO	BudgetPrep - Reports	Budget	(Only for use in funds that have grant funding).
				Areas in green must be entered manually by agency.
CI Summary Tab/Request by Decision Package Tab /Request Augmentations Tab	BudgetPrep - AO	BudgetPrep - Reports	Budget	Agency prepares. Information automatically generated from data entered via BudgetPrep.
		III	. Complement	Reports
Complement Planning Summary	BudgetPrep - AO	BudgetPrep - Reports	Budget	Agency prepares. This report provides both summary and detail views of the data recorded in BudgetPrep in the complement input form.
New Positions	BudgetPrep - AO	BudgetPrep - Reports	Budget and Rebudget	Agency prepares. If requesting new positions or accounting for transfers of FTE's between appropriations, this report needs to be submitted.
Complement Adjustment Worksheet	Intranet and OB Website – Complement Adjustments Worksheet	BudgetPrep - Reports	Budget	Agency prepares. Enter all calculations and explanations necessary due to any proposed modifications to standard factors and/or other adjustments to complement summary projections.
		IV.	Institutional W	/orkbook
Title Sheet	Intranet and OB Website – Institution Workbook File	Titles	Budget and Rebudget	Agency prepares.

			-	
Institutional Cost Sheet	Intranet and OB Website – Institution Workbook File	Inst. Costs	Budget and Rebudget	Agency prepares; should tie back to your Budget and Rebudget Submittals and corresponding SFA, when applicable.
Institutional Population Sheet	Intranet and OB Website – Institution Workbook File	Inst. Pop	Budget and Rebudget	Agency prepares.
Institutional Data Points	Intranet and OB Website – Institution Workbook File	Data Points	Budget and Rebudget	Automatically updated from input data. Captures information that can be used for graphs.
Miscellaneous Calculations and Notes	Intranet and OB Website – Institution Workbook File	Scratchpad	Budget and Rebudget	Agency prepares as needed.
		V.	Verification Ch	ecklist
Verification Report	BudgetPrep - AO	BudgetPrep - Reports	Budget and Rebudget	Agency prepares. Use the variant to populate the prompt screen. Instructions are included on the Checklist tab.
		VI. Special	Fund and Restr	icted Accounts
Cash Flow Statements - Appendix Special Funds and Restricted General Fund Accounts	Intranet and OB Website – Cash Flow File	Fund or Account Number and Name	Budget and Rebudget	Agency prepares.
	1	VII. Request for	Approval of Fe	deral Funds (RAFF)
RAFF	Intranet and OB Website - RAFF Templates	Federal Fund Number	Budget	Agency prepares; should tie back to your Budget and Rebudget Submittals and corresponding SFA, when applicable.
		V. C	apital Budget W	orkbook
New Projects		New Projects		
Previous Budget Book Projects	Intranet and OB Website - Capital	Previous Budget Book Projects	Budget	Agency prepares.
Additional Funds for Itemized Projects	Template File	Additional Funds for Itemized Projects		



AGENCY SUMMARY

This section presents the budget request of the agency, highlighting appropriation totals, and overall agency policy.


AGENCY COVER PAGE

The below shows an example of the template for the agency cover page which is available on the OB website: Budget Instructions and Agency Templates.

The agency cover page provide the agency name and business area to be used on all other files for identification purposes.

The agency mission statement should be the same mission statement as provided on the agency's website and within the Governor's Executive Budget.

AGENCY COVER PAGE 20XX - XX Budget Request



TRANSMITTAL STATEMENT

The below shows an example of the template for the transmittal statement page which is available on the OB website: <u>Budget Instructions and Agency Templates</u> This transmittal statement shall be used once in an agency presentation. The purpose of the schedule is:

- To record the total number of pages submitted to GBO.
- To secure the required signature of the agency head.
- To establish the date of submission

Transmittal Statement Agency (BUSINESS AREA) Name

To the Secretary of the Budget:

This and the accompanying statements, schedules, and explanatory sheets comprising _____ pages constitute the operating budget estimates of this Agency for all proposed expenditures for the fiscal year _____.

All statements and explanations contained in the estimates submitted herewith are true and correct to the best of my knowledge.

Signed:

(Agency Head)

Date:

AGENCY STATEMENT / REQUESTED BUDGET NARRATIVE

This schedule is to be used by the agency head to present a narrative explanation of the overall policy, program, and operational considerations that are being emphasized in this budget request.

The narrative statement should highlight the agency's overall approach within the framework of a strategic plan to implement the Commonwealth's mission statement and program goals. It should include highlights of specific proposals to improve the efficiency and effectiveness of program operations, initiatives, and shifts in directions in programs and the way these relate to the Governor's policy guidance and agency mission, goals, and objectives.

The following should be included:

- A discussion of the agency's overall approach to the budget and its priorities.
- A brief discussion of the agency's response to the Governor's policy guidance and any other specific initiatives proposed that focus on program and operational efficiencies or new programs or improvements in the treatment of ongoing programs.
- A brief discussion of how the agency's mission statement as presented on the agency profile page relates to the Commonwealth's mission statement and program goals (as presented in the Governor's Executive Budget).
- A brief description of any strategic planning efforts the agency is undertaking to achieve its mission and goals.
- Cost reduction proposals including elimination of programs that are no longer effective and/or low priority programs or activities.

This section can be completed either within the Agency Template (available on the OB website: (Budget Instructions and Agency Templates) or can be completed as a separate file (e.g., Word doc).

AGENCY ORGANIZATIONAL CHART

This is used to provide the agency's current organizational structure and/or any proposed changes to the organizational structure that are reflective in the budget request.

For all agencies under the Governor's jurisdiction, a current copy of the organizational chart can be obtained at the following website, Organizational Chart.

The below shows an example of the template for the organizational chart page which is available on the OB website: Budget Instructions and Agency Templates

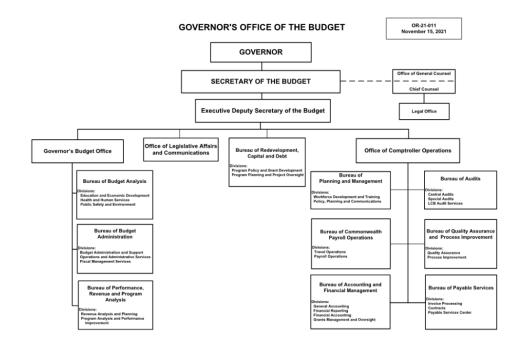


TABLE OF CONTENTS

The Table of Contents page should not list any pages that precede it in the packet; the first item on the Table of Contents, in most cases, should be the Summary by Fund and Appropriation.

A table of contents is required in all submissions to facilitate use of the request package.

Number all pages at the lower right corner of the page.

To facilitate completion by section, each section may be numbered separately prefaced by a letter. See sections in the Governor's Executive Budget for an example.

If done in excel, the correct formatting to use is "@*.", to create the dot leaders.

The below shows an example of the template for the Table of Contents page which is available on the OB website: Budget Instructions and Agency Templates.

TABLE OF CONTENTS

Agency (BUSINESS AREA) Name

20XX - XX Budget Request

Section I:	Agency Summary	
	Summary by Fund and Appropriation (SFA)	A24
	Authorized and Filled Complement Summary	A25
Section II:	Appropriation Descriptions	
	General Government Operations	B1
	Environmental Program Management	B5
	Chesapeake Bay Agricultural Source Abatement Program	B17
	Environmental Protection Operations	B20
	Black Fly Control and Research	B32
	Flood Control Projects	B35
Section III:	Special Fund and Restricted Accounts Appendix	C1

SUMMARY BY FUND AND APPROPRIATION (SFA)

The Summary by Fund and Appropriation (SFA) includes detailed information on General Fund, Special Funds, Federal Funds, Restricted Receipts/Revenues, Augmentations and Other Funds. Information is provided for four actual years, available year, the budget request and four additional planning years. The most recent actual year is available from the June 30 Status of Appropriations, including any supplementals enacted after June 30. Generally, the prior actual should agree with the amounts shown in the actual columns of the latest published Governor's Executive Budget.

Follow the format of the SFA found in the latest version of the Governor's Executive Budget.

Enter the agency name in the heading and indicate appropriate fiscal years.

List your agency's state fund appropriations and executive authorizations by Commonwealth funds for actual, available, budget and planning years. **Include the appropriation number in parentheses after the fund name.**

List each federal appropriation or executive authorization following the state fund appropriation it supplements. Enter "(EA)" following each executive authorization title. Precede each federal appropriation or executive authorization with the letter "(F)". Every federal appropriation and executive authorization must be included following the most appropriate state appropriation. Generally, the sequence appearing in the Governor's Executive Budget should be followed. **Include the appropriation number in parentheses after the fund name.**

List each augmentation following the state fund appropriation it supplements. Precede each augmentation with the letter "(A)". **Include the commitment item(s) that the augmentation represents in parentheses after the fund name**. On a separate page, provide an explanation of the assumptions and the basis of computation upon which the estimate of augmentations is made.

Non-augmenting Other Funds include monies from certain other special funds included in the Special Fund Appendix to the Governor's Executive Budget and major restricted receipts and revenues that have program significance. They are identified in the SFA and the Governor's Executive Budget as Other Funds. Include on the SFA all those Other Fund monies included or proposed to be included in the Other Funds Section of the Summary by Fund and Appropriation in the Governor's Executive Budget for which monies were received or are expected to be received during the years reflected on the budget request forms. Generally, any Special Fund Appendix monies that are appropriated or executively authorized should be included.

In certain cases, funds in restricted receipt or restricted revenue accounts are appropriated or executively authorized. For these accounts only, enter the item under the appropriate General or Special Fund. Precede each title with the letter R in parentheses. **Include the appropriation number in parentheses after the fund name**.

The next two pages illustrate a full example of a SFA to show the formatting, proper naming conventions with appropriate coding, formats, and colors dictating how items should subtotal throughout the form. Also, follow the latest Governor's Executive Budget for latest sequence and format.

SUMMARY BY FUND AND APPROPRIATION Agency (BUSINESS AREA) Name

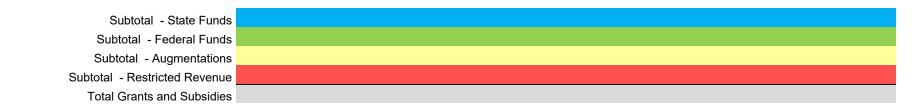
	Four Years	Three Years	Two Years	One Year						
	Prior	Prior	Prior	Prior						
	20XX-XX	20XX-XX	20XX-XX	20XX-XX	20XX-XX	20XX-XX	20XX-XX	20XX-XX	20XX-XX	20XX-XX
Fund/Appropriation (SAP Fund Type / SAP Fund)	Actual	Actual	Actual	Actual	Available	Budget	PY1	PY2	PY3	PY4
<u>GENERAL FUND (001):</u>										
General Government:										
General Government Operations (10345)										
(F) Federal Grant - Admin (71234)										
(A) Criminal History Checks (4012345)										
(A) Reimbursement for Services (4023445, 4123445)										
(A) Miscellaneous (see footnote A)										
(R) Fines and Fees (60123)										
Subtotal										
Information Systems (10234)										
Subtotal - State Funds										
Subtotal - Federal Funds										
Subtotal - Augmentations										
Subtotal - Restricted Revenue										
Total General Governmen										
Grants and Subsidies:										
Grants to Entities (11123)										
(F) Federal Grant - Admin (71987)										
(A) Assessments (4000123)										
Subtotal										
Subtotal - State Funds										
Subtotal - Federal Funds	.									
Subtotal - Federal Funds Subtotal - Augmentations										

STATE FUND FEDERAL FUNDS AUGMENTATIONS RESTRICTED GENERAL FUND TOTAL

MOTOR LICENSE FUND (010): Grants and Subsidies:

Grants to Entities (11123)





OTHER FUNDS:

STATE STORES FUND (168)	
Liquor Control Enforcement (EA) (21234)	
(A) Enforcement Reimbursement (4000777)	
(A) Sales Of Vehicles (4000888)	
STATE STORES FUND TOTAL	

DEPARTMENT TOTAL - ALL FUNDS	
GENERAL FUND	
MOTOR LICENSE FUND	
LOTTERY FUND	
FEDERAL FUNDS	
AUGMENTATIONS	
RESTRICTED	
OTHER FUNDS	

TOTAL ALL FUNDS

FOOTNOTES:

A: Miscellanous (4001234, 4002345, 4003456, 4004567 and 4005678)

AUTHORIZED AND FILLED COMPLEMENT SUMMARY

The Authorized and Filled Complement Summary report provides the number of authorized and filled salary positions by appropriation. This report provides information on the actual year, current authorized, and requested authorized counts, and is found within Business Warehouse Reports connection under the Budget Preparation/Reports folder.

- Prepare one summary exhibit via BudgetPrep for the agency that includes state, federal, and other accounts that have authorized complements. The total agency complement should be identified in the report.
- Use the variants for the report to assist in the population of the prompt screen. These will assist the dates for the report. As a reference, the Actual Year date should be the last Monday in the most recent fiscal year end, while the Available Year should be the most recent Monday that has occurred.
- Below is an example that shows a portion of the report that should be submitted with each agency's Requested Budget submittal.

Authorized and Filled Complement Summary

Fund Type Appropriation(N)			Actual Authorized	Actual Filled	Current Authorized	Current Filled	Request Cost To Carry	Request PRR/I	Request Total Version: 040	GBO Recom Version: 100	Recom Vs. Request Total	Recom Vs. Available Auth.	
001	General Fund	Cnstbl Ed&Trng Acct	60137	3	3.00	3	3.00	3.00		3.000	3.00	0.000	0.000
		Crime Victims Pymnts	60136	8	6.00	0		0.00		0.000	0.00	0.000	0.000
		CrimeVictimSvcCompFd	60511			10	8.00	10.00		10.000	10.00	0.000	0.000
		Crm Vctms Cmp Srvcs	70376	2	1.00	2	2.00	2.00		2.000	2.00	0.000	0.000
		FirearmsEducTrngComm	63054	2	2.00	0		0.00		0.000	0.00	0.000	0.000
		InspctGnlWelfarFraud	10600	166	146.00	166	144.00	166.00		166.000	166.00	0.000	0.000
		JCJC	10596	22	19.00	25	21.00	25.00		25.000	25.00	0.000	0.000
		OffcStateInspctrGnrl	10595	40	39.00	41	38.00	41.00		41.000	41.00	0.000	0.000
		Office of Admin	10620	2,408	2,202.00	2,420	2,241.00	2,410.00		2,410.000	2,410.00	0.000	(10.000)
		Office of the Budget	10622	522	468.00	535	476.00	522.00		522.000	522.00	0.000	(13.000)
		OGC	10599	30	25.00	35	30.00	30.00		30.000	30.00	0.000	(5.000)
		PA Council on Arts	10621	11	10.50	12	11.50	11.50		11.500	11.50	0.000	(0.500)
		PCCD	10624	80	72.00	106	85.00	106.00		106.000	106.00	0.000	0.000
		PHRC - State	10633	87	82.00	87	79.00	87.00		87.000	87.00	0.000	0.000
		Safe School Advocate	11015	3	1.00	3	2.00	3.00		3.000	3.00	0.000	0.000

SECTION III

APPROPRIATION DETAIL

This section presents the appropriation information for the budget year and four subsequent fiscal years.

Detailed information, including a commitment item summary, institutional costs, and federal funds, must be presented for each appropriation that supports a subcategory program. Each of these reports summarizes the total costs for the appropriations. In addition, appropriation detail will be entered in the BudgetPrep complement input forms and commitment item input forms at funds center level 3 and commitment item level 3. This section also provides guidance for the completion of the input forms and a summary of the required submittal reports.

BUDGETPREP CI (COMMITMENT ITEM) PLANNING – INPUT INSTRUCTIONS

CI Planning Input Form

• This input form is used to provide a detailed breakdown of the total estimated non-personnel costs (operations, grants, fixed assets, etc.).

• Separate input is required at "Funds Center Level 3" (roughly equivalent to bureau) within a fund. Separate input is also required for each decision package. When preparing budget requests, agencies are required to enter information at the commitment item level within "Funds Center Level 3".

• <u>Federal subgrants</u>: The parent side of a subgrant should use commitment item 6000035 (BR-Federal Subgrants Planned) to budget for the amount that will be subgranted (budget transfer) to another line item.

• <u>HR & IT Billings</u>: The commitment item to be used by agencies for HR costs is 6343124 (HR Shared Services) and for IT costs is 6343400 (IT Shared Services).

Augmentations Input Form

• This input form is used to provide a detailed breakdown by source of the total estimated augmentations supplementing an appropriation (SAP fund). A revenue commitment item number exists for all current augmentation sources.

• Enter the revenue commitment item and the estimated dollar amount for the budget year. If the agency anticipates a new augmentation source, they must contact <u>OB</u>, <u>GBO</u> <u>Budget Prep</u> to have a temporary revenue commitment item created. Please provide a title and details for the revenue source with this temporary request.

Projections of Financial Data

• All financial data must be projected for the budget year as well as for future years. The trends described by these projections are intended to show the future cost consequences of current existing policy commitments. In other words, the projections are to show the future trends in program costs if the current level of service is maintained over the five-year period. Trends in costs may change to reflect productivity changes. The following are a few of the more obvious factors that should be considered in making the projection:

1. Inflationary trends that will affect the costs of services.

2. Changes in the number of clients receiving services. If the Commonwealth has committed to serving all those meeting eligibility requirements, program activity and cost will change with the number of eligible clients.

3. Mandated Services – Where funding levels are pre-determined by a formula, program service output and cost will fluctuate consistent with the formula.

4. A new method of processing in the budget year may increase productivity and reduce costs or increase output in the future.

BUDGETPREP COMPLEMENT PLANNING – INPUT INSTRUCTIONS

Existing filled and vacant position data as of <u>August 21, 2023</u> will be loaded to BudgetPrep from human resources (HR) data by IES.

- Filled positions are loaded with salary and benefits for either 26.0/26.1/26.2 pay periods depending on the budget year.
- Vacant positions are loaded with salary and benefits for 13.0 pay periods.
- LWOPs are loaded with "per payroll" benefits only for 26.0/26.1/26.2 pay periods depending on the budget year.

Agencies should review that information to ensure that it reflects the approved rebudgets. All adjustments to complement planning data including filled positions, vacant/LWOP positions, new positions, other personnel costs, benefit costs, salary adjustment factors, and general salary increases must be made within the tabs of the Complement Input Form. Additionally, the adjustment(s) must be explained in the Complement Adjustments Worksheet (Budget Instructions and Agency Templates) for each appropriation.

Before beginning complement cost projections, agencies must:

- Verify that their agency data is populated in BudgetPrep. Generally, information will be loaded in version 10 at the start of the process.
- If separate Decision Packages are needed, the agency must contact the GBO BudgetPrep resource account at <u>OB, GBO Budget Prep</u> to request non-cost to carry decision packages. Please provide a short title to name the decision package. Please follow any guidance provided by GBO for the Budget Request submission.
- If the agency intends to request a new appropriation, the agency must contact the GBO BudgetPrep resource account at <u>OB</u>, <u>GBO Budget</u> <u>Prep</u> to request the Temporary Fund Request Template so that a temporary SAP fund can be created within BudgetPrep. If a new augmentation commitment is needed, please follow this same guidance.

Salary Related Benefits –The factors used in BudgetPrep are displayed on the *Factors by Version* report found in the report folder in BudgetPrep. These percentages and dollar amount per pay period are an estimate of the statewide averages. All adjustments proposed by the agency must be provided to GBO and approved prior to budget submission. GBO will update the BudgetPrep factors if necessary. Justification for BudgetPrep factor updates must include: The nature of the adjustment, the calculations supporting the adjustment, and a brief explanation must be provided in separate documentation. Employee benefit factors, including the leave payout factor, are shown on Table E. Estimated workers' compensation factors by agency are provided in Table H. If an agency proposes using a benefit factor other than those shown on the chart in Table E or H, an adjustment must be entered in the complement adjustment input form and a Complement Adjustments Worksheet must be provided.

Salary Adjustment Factor (SAF) – The salary adjustment factor is the sum of the longevity increment and the estimated turnover factor (which may be either positive or negative) by bargaining unit group.

Longevity Increment – Bargaining unit negotiations may be ongoing for expired labor agreements; therefore longevity increments may be unknown and may not be included.

Turnover – The turnover factors have been estimated using a multi-year average of turnover experience by bargaining unit group. The turnover factor includes an assumption that a lower paid employee will be hired into a position that has been vacated by a higher paid employee, and the average position is vacant for a net of one month before it is filled again. Agencies must review the factors carefully. If an agency feels its pattern will result in a different factor, an alternative factor may be used. If an agency uses another factor, provide a brief justification for the purpose of the adjustment in the Complement Adjustments Worksheet.

General Salary Increase (GSI) – Salary increases for negotiated bargaining unit agreements are included where applicable. Bargaining unit negotiations may be ongoing for expired labor agreements, therefore general salary increases may be unknown and may not be included.

Savings from Furloughed Employees – Planned furloughs should be discussed with GBO immediately. If employee furloughs are necessary during the requested budget year, the biweekly payroll figure for filled positions will need to be reduced by the sum of the actual biweekly payroll for those employees furloughed after the date of the biweekly payroll.

To account for these types of adjustments an agency should use the Complement Adjustment input tab. Agencies should enter a reason code, the total number of positions being furloughed, the total pay periods, (number of positions times the number of pay periods) and the total dollar value (without benefits). When saved, the biweekly salary for each position is multiplied by the number of pay periods spanning the furlough and benefits are calculated in the background. Additionally, Unemployment Compensation (UC) must be budgeted in the Other Personnel Costs input tab.

To calculate UC costs for employees furloughed in the current budget year

- Determine the annual salary of the position(s).
- Calculate the highest quarter by dividing by 26 pay periods and multiplying by 7.
- Look up the weekly UC benefit using the Labor and Industry UC tables (link below).
- Multiply the weekly UC benefit by 26 (the number of weeks eligible for state paid UC benefits in the requested budget year).
- Enter the resulting amount in the Other Personnel Costs input tab, entered as commitment item 6149000. Also, include calculations in the Complement Adjustments Worksheet (Budget Instructions and Agency Templates)

Link to Labor and Industry UC tables: https://www.uc.pa.gov/unemployment-benefits/benefits-information/pages/weekly-benefit-rate.aspx

Reminder to provide a separate explanation for any complement adjustment that is made to any tab within the Complement Input form, in the Complement Adjustments Worksheet

Vacant LWOP Positions Input Tab (V or L) – The Vacant LWOP Positions input tab lists all vacant positions within funds centers by position number and job title as of the complement date loaded into BudgetPrep. The agency should budget for vacancies at thirteen (13) pay periods for only those vacant positions that funding is available. Where there is not enough funding to fill and maintain a position, a negative filled or vacant complement adjustment should be entered into BudgetPrep and the agency should plan to use attrition to maintain budget.

Pay periods, pay scale, and biweekly hours may be adjusted on a per position basis on the Vacant LWOP Positions input tab. Funding for any vacancies that were eliminated during the budget process must be removed from the vacant position projections by setting the pay periods to zero if the pay periods are not already zero. Any other adjustments are made in the Complement Adjustments input tab.

Generally, LWOP positions are budgeted at 26, 26.1, or 26.2 pay periods (only health and life insurance benefits; not salary) and vacant positions are budgeted at 13 pay periods. Typically, an agency has several people on LWOP every year. If the amount of LWOPs is higher than the average of the previous years, you may fund the LWOPs with salary and benefits. If the number of LWOPs are lower than your average, then fund for benefits only. If salary amounts should be funded, then the hours column will need to be updated from 0 hours to 75/80 (depending on the position).

If there are vacancies listed and no corresponding biweekly salary and the agency intends to fund any portion of these positions, agency would need to either, enter a complement adjustment to account for the estimated vacancy funding for any position that is authorized but not accounted for on this tab or contact the <u>RA-OB BudgetPrep</u> and ask for the amount to be updated by providing the position number and the biweekly amount. Once changed, the agency can make adjustments on this tab.

New Positions Tab (N) – Do not include positions that are already part of the authorized complement but have not yet been created in the human resources system. Include these positions as a vacant position adjustment in the Complement Adjustments input tab. For positions not yet reviewed by GBO, that would increase your complement, and are not transferred from another appropriation, enter these positions as "New" positions. *Positions added during rebudget, but not yet created by HR are not to be entered as new positions. These positions should be entered as a vacant position adjustment.* Include the justification for new positions and the number of pay periods budgeted in the Complement Adjustments Worksheet.

Complement Adjustments Input Tab (CAJ) – If adjustments are entered in the Complement Adjustment input tab, the related employee benefit adjustments will be calculated in employee benefits salaries/complement input tab. If adjustments are entered in the Other Adjustment input tab, no employee benefit adjustments will be calculated. Federal Direct and Non-Federal Direct adjustments should NOT be entered on this tab.

Please see the below scenarios to ensure proper entry:

Filled or Vacant Position Savings from Complement Reductions (Eliminations) – If reductions to complement are anticipated during the requested budget year, enter the number of positions to be eliminated, the number of pay periods, and the total dollar value of the change (without benefits) on the Complement Adjustment input tab. When saved, the biweekly salary for each position is multiplied by the number of pay periods and benefits are calculated in the background. Additionally, this adjustment(s) must be shown in the Complement Adjustments Worksheet (Budget Instructions and Agency Templates). Please use reason code 00002 to account for this activity.

Filled or Vacant Authorized Complement Transfers – If any adjustments to complement are to be made such as those necessary from reorganizations and/or any that result in transfers from one appropriation to another, enter the number of positions to be added or removed, the number of pay periods, and the total dollar value of the change (without benefits) on the complement adjustment input tab. Provide a brief justification for the purpose of the adjustment in the Complement Adjustments Worksheet. Please use reason code 00019 to account for this activity.

Other Personnel Costs Tab (OPC) – This tab provides specific commitment items related to Overtime, Unemployment Comp, Non-Standard Salaries, Rewards/Bonuses, Allowances, and Litigation/Arbitration/Payouts. This tab automatically calculates the benefits (based on Table G) for the items entered.

Other Adjustments (OAJ) –This tab to enter an adjustment without the need/want to factor benefits. These adjustments are commonly used to make a specific amount adjustment. Just like with the CAJ, there are reason codes to assist in justification and categorization of adjustments made to a fund. These should not be made for significant amounts or any adjustment that is described within another section. Explain the adjustment in the Complement Adjustments Worksheet

Rounding Tab (RAJMO)- This tab is used to round the personnel costs of a fund to the nearest thousand. When submitting the Budget Request, all CI Available Control Levels (e.g. 6100000 – Personnel) must be rounded to the nearest thousand.

SALARY ADJUSTMENT/GENERAL SALARY INCREASE FACTORS TABLE D

Bargaining Unit Group	Bargaining Unit	Average Turnover	Longevity / Increment	Salary Adjustment Factor	GSI
11	GENERAL NONSUPERVISORY - MASTER AGREEMENT	-0.01551	0.03375	0.01824	0.07000
12	GENERAL SUPERVISORY - MASTER MEMORANDUM	-0.01662	0.03375	0.01713	0.07000
13	CORRECTIONS OFFICERS/PSYCHIATRIC SECURITY AIDES RANK & FILE	-0.01107	0.02960	0.01853	0.00000
15	LIQUOR STORE CLERKS RANK AND FILE	-0.02465	0.03375	0.00910	0.07000
17	STATE POLICE RANK AND FILE	-0.00727	0.02030	0.01303	0.00000
18	LIQUOR STORE CLERKS SUPERVISORY	-0.03429	0.03375	-0.00054	0.07000
19	MEDICAL AND SUPPORTIVE SERVICES, NONSUPERVISORY	-0.01529	0.03375	0.01846	0.07000
20	MEDICAL AND SUPPORTIVE SERVICES, SUPERVISORY	-0.01966	0.03375	0.01409	0.07000
21	SOCIAL AND REHABILITATIVE SERVICES, NONSUPERVISORY	-0.01923	0.03375	0.01452	0.07000
22	SOCIAL AND REHABILITATIVE SERVICES, SUPERVISORY	-0.02027	0.03375	0.01348	0.07000
23	COMPENSATION REFEREES UNIT	-0.01792	0.03375	0.01583	0.07000
24	ADULT CORRECTION EDUCATION, NONSUPERVISORY	-0.01813	0.03375	0.01562	0.07000
26	PHYSICIANS AND RELATED OCCUPATIONS, NONSUPERVISORY	-0.00293	0.03375	0.03082	0.07000
27	PHYSICIANS AND RELATED OCCUPATIONS, SUPERVISORY	-0.00238	0.03375	0.03137	0.07000
29	SECURITY RANK AND FILE	-0.01993	0.03375	0.01382	0.07000
30	SECURITY SUPERVISORY	-0.01998	0.03375	0.01377	0.07000
31	EDUCATIONAL AND CULTURAL NONSUPERVISORY	-0.01884	0.03375	0.01491	0.07000
32	EDUCATIONAL AND CULTURAL SUPERVISORY	-0.02535	0.03375	0.00840	0.07000
33	INSTRUCTIONAL NONTENURED, NONSUPERVISORY	-0.01372	0.03375	0.02003	0.07000
34	PUC ASSISTANT COUNSEL, NONSUPERVISORY	-0.01354	0.03375	0.02021	0.07000
35	CAPITOL POLICE	-0.02203	0.03375	0.01172	0.07000
36	LIQUOR LAW ENFORCEMENT, NONSUPERVISORY	-0.01297	0.03375	0.02078	0.07000
37	LIQUOR LAW ENFORCEMENT, SUPERVISORY	-0.02012	0.03375	0.01363	0.07000
38	STATE PARK RANGERS	-0.00898	0.02990	0.02092	0.00000
40	GAME LAW ENFORCEMENT OFFICERS	-0.00249	0.02250	0.02001	0.00000
41	ATTORNEY GENERAL INVESTIGATORS ASSOCIATION	-0.02312	0.03375	0.01063	0.07000
43	FISH LAW ENFORCEMENT OFFICERS	0.01610	0.02250	0.03860	0.00000
86	PHILADELPHIA REGIONAL PORT AUTHORITY - RANK AND FILE	-0.00928	0.02000	0.01072	0.00000
87	INDEPENDENT AGENCY - MANAGEMENT	0.00806	0.03375	0.04181	0.07000
89	PENNSYLVANIA PUBLIC UTILITY COMMISSION - MANAGEMENT	-0.02419	0.03375	0.00956	0.07000
93	AUDITOR GENERAL - MANAGEMENT	-0.00125	0.03375	0.03250	0.07000
94	NO ELECTED REPRESENTATION	-0.02140	0.03375	0.01235	0.07000
97	MANAGEMENT AND TRAINEES	-0.01634	0.03375	0.01741	0.07000
98	UNCLASSIFIED	-0.01634	0.03375	0.01741	0.07000

EMPLOYEE BENEFIT FACTORS, SALARIED COMPLEMENT, AND OTHER PERSONNEL COSTS TABLE E

Type of Benefit	Dollars Per Funded Pay Period	Percentage	Comments
Health Benefits	#C40		
Active Employee	\$649		
Annuitant	\$275		The health rates are applied per active employee.
State Police Enlisted	\$875		
State Police Annuitant	\$1,500		
Social Security		6.20%	For 2024, 6.20% up to about \$167,700 for survivors and old age retirement and 1.45% for Medicare.
Medicare		1.45%	For 2024, 6.20% up to about \$167,700 for survivors and old age retirement and 1.45% for Medicare.
Life Insurance	\$4.17		Billed at \$0.226 per \$1,000 of payroll per month up to the \$40,000 salary limit.
Workers' Compensation Unemployment		To be calculated	Rate ranges based on agency experience as per Table F. Agencies are billed for actual claims. See instructions for information on calculating unemployment compensation costs.
Leave Payouts		0.87% 2.23% 2.92%	Corrections Human Services Transportation State Police All Other Agencies

RETIREMENT RATES TABLE F

Class	Category	Category Description	Average Rate
А	0	All Others - Age 60 Retirement	31.74%
А	1	Age 50 Retirement	35.74%
А	2	Legislators	35.74%
А	3	Judges	31.74%
А	4	Magisterial District Judges	31.74%
А	5	State Police Officers	58.58%
А	6	Liquor Control Enforcement Officers	35.74%
А	7	Capitol Police/Park Rangers	34.12%
А	8	Enforcement Officers (Attorney General/Probation & Parole/Fish & Boat)	35.74%
AA	0	All Others - Age 60 Retirement	40.47%
AA	1	Age 50 Retirement	45.24%
AA	2	Legislators	45.24%
AA	6	Liquor Control Enforcement Officers	45.24%
AA	7	Capitol Police/Park Rangers	41.30%
AA	8	Enforcement Officers (Attorney General/Probation & Parole/Fish & Boat)	45.24%
A3	0	All Others - Age 65 Retirement	27.17%
A3	1	Age 55 Retirement	30.62%

Class	Category	Category Description	Average Rate
A3	2	Legislators	30.62%
A3	5	State Police Officers	52.06%
A3	6	Liquor Control Enforcement Officers	30.62%
A3	7	Capitol Police/Park Rangers	28.30%
A3	8	Enforcement Officers (Attorney General/Probation & Parole/Fish & Boat)	30.62%
A4	0	All Others - Age 65 Retirement	27.17%
A4	1	Age 55 Retirement	30.62%
A4	2	Legislators	30.62%
A4	5	State Police Officers	52.06%
A4	6	Liquor Control Enforcement Officers	30.62%
A4	7	Capitol Police/Park Rangers	28.30%
A4	8	Enforcement Officers (Attorney General/Probation & Parole/Fish & Boat)	30.62%
A5	0,3,4	Class A-5 Hybrid	19.32%
A6	0,3,4	Class A-6 Hybrid	19.32%
DC	0,3,4	Defined Contribution Plan Only	19.27%
D4	2	Legislators	48.62%
E1	3	Judges	52.86%
E2	4	Magisterial District Judges	52.86%

OTHER PERSONNEL COSTS TABLE G

For other than general classes, make adjustments consistent with rates shown on list of employee benefits. Some commitment items may receive different employee benefits than shown below (for example, wage employees may be eligible for all benefits if considered full time). Adjust projections as necessary.

Commitment Item	Item Title Benefits Applied				
6112000	Salaries Shift Differential	Social Security, Medicare, Retirement, Workers' Compensation			
6113000	Salaries Higher Class Pay	Social Security, Medicare, Retirement, Workers' Compensation			
6121000	Wages-Regular Hours (varies by employee)	Social Security, Medicare, Workers' Compensation (may be eligible for all benefits if permanent and, in some cases, retirement).			
6122000	Wages-Shift Differential	Social Security, Medicare, Workers' Compensation (in some cases, retirement may apply).			
6123000	Wages-Higher Class Pay	Social Security, Medicare, Workers' Compensation (in some cases, retirement may apply).			
6131000	Overtime Hours Straight	Social Security, Medicare, Retirement, Workers' Compensation			
6161000	Litigation Arbitration Payouts (varies)	Depending on the payouts, benefits may not apply.			
6163000	Rewards and Bonuses (varies)	Social Security, Medicare, Workers' Compensation (in some cases, retirement may apply).			
6164000	Allowances	Social Security, Medicare, Workers' Compensation			

WORKERS' COMPENSATION RATES TABLE H

Individual agency rates are calculated by modifying the composite rate for the Commonwealth by several factors. One factor provides a basic underwriting charge for each agency based on payroll; another is a loss factor based on each agency's share of losses; and a third factor is a charge which is dependent on the increase or decrease in an agency's losses over time.

Positive loss prevention and control measures by each agency will contribute toward holding the line in the future on both Commonwealth total losses and individual agency experience.

These rates will be applied to both state and federal programs for the entire 2024-25 fiscal year.

	0 00 400
Governor's Office	0.00400
Executive Offices	0.00400
Lt. Governor's Office	0.00400
Attorney General	0.00805
Auditor General	0.01112
Treasury	0.00400
Aging	0.00400
Agriculture	0.01278
Banking and Securities	0.00400
Civil Service Commission	0.00400
Community and Economic Development	0.00400
Conservation and Natural Resources	0.02763
Corrections	0.02288
Drug and Alcohol Programs	0.00496
Education	0.00400
Emergency Management Agency	0.00771
Environmental Hearing Board	0.00400
Environmental Protection	0.00658
Ethics Commission	0.00400
Fish and Boat Commission	0.02370
Game Commission	0.02034
Gaming Control Board	0.00400
General Services	0.01283

Factors below are shown as decimals.

Health	0.00457
Health Care Cost Containment Council	0.00400
Historical and Museum Commission	
Human Services	0.03190
Infrastructure Investment Authority	0.00400
Insurance	0.00400
Labor and Industry	0.00400
Liquor Control Board	0.02188
Military and Veterans Affairs	0.02023
Milk Marketing	0.00400
Municipal Retirement System	0.00400
Philadelphia Regional Port Authority	0.01592
Public School Employees' Retirement	0.00400
Public Utility Commission	0.00400
Revenue	0.00409
State	0.00400
State Employees' Retirement System	0.00400
State Police	0.01388
Thaddeus Stevens	0.00522
Transportation	0.01924
Legislature - House	0.00400
Legislature - Senate	0.00400
Legislature – Other Agencies	
5 5	

BUDGETPREP DISTRIBUTION – INPUT INSTRUCTIONS

Distributions Input Form

This input form is used to distribute budgeted costs (that were entered via the CI Planning and Complement Input forms) across budget types. Agencies enter the budget year amounts requested for each commitment item at funds center level 3 and commitment item level 3. Detail below commitment item level 3 may also be provided. Lower-level commitment items are available for data input on the screen. Changes to request amounts for personnel services must be made in the Complement Planning Input form. Reports must be used to show the totals of personnel and non-personnel commitment items and to view the effects of source of funds distributions among types.

Agencies distribute each commitment item by budget types: appropriation, augmentations, federal transfers and non-federal transfers.

- The total of the commitment item and complement amounts in budget type 1000, appropriation and executive authorizations, must agree with the requested appropriation amounts and must total to rounded thousands at commitment item level 1, funds center level 1.
- The total commitment item and complement amounts shown as augmentations in budget type 2000 shown in 6xxxxxx series commitment items (and offset in revenue commitment item 4xxxxxx series) must agree with the total shown on the summary by fund and appropriation.
- The distribution to 92xxxxx series commitment items in budget type 3000 federal transfers must net out to zero by budget type. Each federal transfer must have an equal amount of 6xxxxxx series commitment items to offset the transfer amount.
- Non-federal transfers in budget type 4000 are to be treated the same as federal transfers. These are created to show the amounts that are charged to the appropriation in the first instance and transferred to other appropriations, special funds or any other non-federal funding source.
- It is preferred that direct (e.g. Cross-Application Time Sheet) and after-the-fact (e.g. cost allocations, expenditure adjustments)
 personnel charges be directly distributed to other funds (including other state appropriations within your Business Area) or
 through 92xxxxx transfers in BudgetPrep Distributions versus adjustments made in the Complement Input form tabs.

Amounts on this input form are in total dollars including appropriated funds, federal transfers, non-federal transfers, and augmentations. Double check to ensure that amounts are submitted in thousands at the CI Availability Control Level (e.g. 6300000).

To review the accuracy of the information entered into the Distributions Input form, utilize the *Commitment Item by Budget Type-Version Comparison* report.

For specific BudgetPrep questions, review the BudgetPrep User's Guide on the Office of the Budget intranet website <u>Budget and Rebudget</u> <u>Submissions</u> and on the OB Website <u>Budget Instructions & Agency Templates</u>.

SUBMISSION REPORTS -

Files Must Be Saved As Macro Enabled Excel Workbooks

COMMITMENT ITEM SUMMARY – INSTRUCTIONS

The commitment item summary report is used to provide brief, executive level summaries of the requests for each state appropriation (SAP fund), associated federal appropriations, and executive authorizations within a related state appropriation. It is important that key activities and intended accomplishments be highlighted on these forms for executive level review.

Complete a separate report, in the BudgetPrep folder within Analysis for Office, for each related state appropriation. In most cases a report should not be completed for federal appropriations unless the federal appropriation is related to itself and must be reported. Below will detail the tabs associated with this report.

PROFILE Tab -is for a brief description of the program and activities funded by this appropriation. In the report, within the green box below, provide a concise descriptive statement regarding the types of activities conducted and services provided by the program. In addition, include the statutory citation or court decision that created this appropriation and any additional changes in legislation that affect the operation of the program, the activities performed, and/or the services provided. Avoid long presentations of the history of the program or the organization providing the services.

301 11003.	APPROPRIATION / FUND PROFILE				
Business Area:	81	Executive Offices			
Appropriation:	10620	Office of Administration			
(first 5 digits of SAP Fund)					
Fund Type:	001	General Fund			

This box is on the profile tab of the report and should be linked to the ASUM tabs, if the ASUM tabs are not linked, please link them to the green box on the profile tab.

Budget Year	2022	Version	0	40	#
Related State	10620	DPACK Type	СТС	PRR	INIT
		Decision	1		

Used for general government and institutional appropriations that include complement information.

Complete the green highlighted sections using the following guidelines:

<u>Complement Information</u> – For the actual year, enter the total authorized complement based on the last Monday of June from the most recent fiscal year end. For the available year, enter the complement based on the most recent Monday. Agency Proposal and GBO Changes from Available Year: The lower section of this

report is designed to highlight all the increases and decreases between the available amount and the budget request by activity. It includes three subsections: (1) nonrecurring costs, (2) cost to carry costs, and (3) PRR and initiatives costs.

For each item of significant change, enter the dollar amount involved and the associated complement. Identify state (S), federal (F), and augmentations or restricted other (A) funds separately. Do not use the letter designations S, F, and A on any subtotal lines. Use of these designations will result in double counting of the dollar amounts in the request.

Nonrecurring costs – Separately identify each item that no longer applies to the budget request that was previously included in the available year amount. These include items such as major contracts and equipment purchases and should be entered with a minus sign in front of the dollar amounts.

<u>Cost to Carry</u> – The focus on this summary should be on activities and intended accomplishments. Increases requested for cost to carry must be separately identified by activity and if necessary, by item. Include a separate entry for each increase necessary to carry forward costs funded in the available year. Unusual factors such as statutory salary increases, major reclassifications, significant increases in fuel or rental costs, etc. may also be identified separately.

- If the Agency Request authorized complement is different from the available year authorized complement, this change needs to be identified within the green box utilizing the position column. Follow the guidance above to account for this change.
- Each significant change should appear as a separate item.
- A single entry that reflects the accumulation of changes too small to highlight individually may be entered at the end of the list.
- PRRs and Initiatives PRRs and initiatives are not to be submitted in the 2024-25 budget request.
- The total request is the sum of the current programs. The template will add the total automatically and should reflect the overall agency request on the CI Summary tab.

STATE FUNDS SUMMARY			Executive Offices 10620 Office of Admin
	Request	Recomm.	General Fund
	\$ 10,453	\$ 10,453	[Dollar Amounts in Thousands]
Change from Actual - Amount	\$ 806	\$ 806	
Change from Actual - Percent	8.35%	8.35%	
Change from Available - Amount	\$ 0	\$ 0	
Change from Available - Percent	0.00%	0.00%	

APPROPRIATION DESCRIPTION

This box is on the profile tab of the report and should be linked to the ASUM tabs, if the ASUM tabs are not linked, please link them to the green box on the profile tab.

APPROPRIATION FUNDING AND COMPLEMENT SUMMARY									
Actual Available Agency Request GBO Recomm									
SOURCE	Amount	Pos.	Amount	Pos.	Amount	Pos.	Amount	Pos.	
State	\$ 9,647	-	\$ 10,453	-	\$ 10,453	-	\$ 10,453	-	
Federal	1,333	-	0	-	0	-	0	-	
Augs	401,413	-	430,068	-	430,068	-	430,068	-	
Total	412,393	0	440,521	0	440,521	0	440,521	0	

		Agency R	equest	GBO Recomn		
	SOURCE	Amount	Pos.	Amount	Pos.	
Available Year Appropriation:	S	\$ 10,453	-	\$ 10,453	-	
	F	0	-	0	-	
	Α	430,068	-	430,068	-	
<u>Non-recurring</u> <u>Cost to Carry</u> PRRs and Initiatives						

ASUM – G&S Tab –

Used for non-complement grants and subsidies appropriations, which could include minimal operating funds.

This form provides a breakdown of the components of the funding within the appropriation.

Breaking out each component provides descriptions on what those components are and how the requested funding is calculated or determined.

Complete the green highlighted sections that are applicable for the submittal using the following guidelines:

STATE FUNDS SUMMARY			Executive Offices 10620 Office of Admin
	Request	Recomm.	General Fund
	\$ 11,576	\$ 0	[Dollar Amounts in Thousands]
Change from Actual - Amount	\$ 1,929	(\$ 9,647)	
Change from Actual - Percent	20.00%	-100.00%	
Change from Available - Amount	\$ 1,123	(\$ 10,453)	
Change from Available - Percent	10.74%	-100.00%	

APPROPRIATION DESCRIPTION

This box is on the profile tab of the report and should be linked to the ASUM tabs, if the ASUM tabs are not linked, please link them to the green box on the profile tab.

APPROPRIATION FUNDING SUMMARY									
		Total	Ag	ency Requ	est	GBO	Recomme	ended	
	Actual	Approp	Cost to		Total	Cost to		Total	
		(Available	Carry	PRR/I	Request	Carry	PRR/I	Recomm	
State	\$ 9,647	\$ 10,453	\$ 11,576	\$ 0	\$ 11,576	\$ 0	\$ 0	\$ (
Federal	1,333	0	0	0	0	0	0	(
Augs	401,413	430,068	457,913	0	457,913	0	0	(
Total	412,393	440,521	469,489	0	469,489	0	0	1	

PROGRAM COST COMPONENTS									1	
			State	Funds Only					ı	
	,	Total	Ag	ency Reque	əst	GBO	Recomme	nded	Diff fro	m Avail
	Actual	Approp	Cost to	T	Total	Cost to	,	Total	Agency	í
Program Cost Co	/	(Available	Carry	PRR/I	Request	Carry	PRR/I	Recomm	Request	OB Recom
					0			0	0	
					0			0	. 0	1
					i ol			0	0	i i
		(-)			i ol			0	0	i i
		(-)			i ol			0	0	1
		(-)			i ol			0	0	1
					0			0	. 0	1
		()			0			0	0	1
Total State Fund	0	0	0	0	0	0	0	0	0	(

DESCRIPTION OF PROGRAM COMPONENTS AND EXPLANATION OF CHANGES FROM AVAILABLE YEAR

Program Cost Components – This represents major sections within the grant funding request. On this form only show the state funding. In most cases these components should tie back to a model that is provided separately. This section also provides a column to breakout any PRRs, if applicable to that request year.

Description Of Program Components- In this section, please provide a description of the components listed above, and provide an explanation of the changes from the available year to the Total Agency Request. In applicable years, please provide descriptions, both numerical and narrative, for any PRRs that are shown in the Program Cost Component section.

COMMITMENT ITEM SUMMARY

The below represents a summary of historical and requested funding based on the criteria entered on the prompt screen.

- Amounts on the CI Summary tab for "Actual Year" and "Available Year" columns are populated with SAP data at that moment in time (live data).
- "Request Year" columns will populate based on the data entered in BudgetPrep. Dollar amounts should be rounded to thousands for the Request Year columns.
- The request year totals by State/Federal/Augs should reflect the overall agency request on the ASUM-Oper tab

Commitment Item Summary

		Actual	Actual		Available	Available				
		Year		Actual Year	Year	Year	Available Year	Request Year	Request Year	Request
CI Avail Ctrl	GBO Src Fnds	Appropriated	Augmentations	Total	Appropriated	Augmentations	Total	Appropriated	Augmentations	Year Total
Budgetary Reserve	F	\$ 336		\$ 336						
	S	\$ (58,702)	\$ 58,702	\$ 0						
	Overall Result	\$ (58,366)	\$ 58,702	\$ 336						
Personnel Services	S	\$ 3,144,702	\$ 261,370,778	\$ 264,515,480	\$ 3,698,000	\$ 269,071,334	\$ 272,769,334	\$ 4,020,000	\$ 298,155,000	\$ 302,175,000
	Overall Result	\$ 3,144,702	\$ 261,370,778	\$ 264,515,480	\$ 3,698,000	\$ 269,071,334	\$ 272,769,334	\$ 4,020,000	\$ 298,155,000	\$ 302,175,000
Operating Expenses	F	\$ 378,584		\$ 378,584						
	R		\$ 18,614,442	\$ 18,614,442		\$ 24,392,000	\$ 24,392,000		\$ 23,500,000	\$ 23,500,000
	S	\$ 5,749,000	\$ 115,372,263	\$ 121,121,263	\$ 5,983,000	\$ 132,098,175	\$ 138,081,175	\$ 6,784,000	\$ 131,213,000	\$ 137,997,000
	Overall Result	\$ 6,127,584	\$ 133,986,705	\$ 140,114,289	\$ 5,983,000	\$ 156,490,175	\$ 162,473,175	\$ 6,784,000	\$ 154,713,000	\$ 161,497,000
Fixed Assets Expense	F	\$ 954,080		\$ 954,080						
	R		\$ 1,354,898	\$ 1,354,898		\$ 608,000	\$ 608,000		\$ 1,500,000	\$ 1,500,000
	S	\$ 757,000	\$ 4,642,080	\$ 5,399,080	\$ 732,000	\$ 3,898,376	\$ 4,630,376	\$ 732,000	\$ 3,545,000	\$ 4,277,000
	Overall Result	\$ 1,711,080	\$ 5,996,978	\$ 7,708,058	\$ 732,000	\$ 4,506,376	\$ 5,238,376	\$ 732,000	\$ 5,045,000	\$ 5,777,000
Grants	S	\$ 55,000		\$ 55,000	\$ 40,000		\$ 40,000	\$ 40,000		\$ 40,000
	Overall Result	\$ 55,000		\$ 55,000	\$ 40,000		\$ 40,000	\$ 40,000		\$ 40,000
Total	F	\$ 1,333,000		\$ 1,333,000						
	R		\$ 19,969,340	\$ 19,969,340		\$ 25,000,000	\$ 25,000,000		\$ 25,000,000	\$ 25,000,000
	S	\$ 9,647,000	\$ 381,443,823	\$ 391,090,823	\$ 10,453,000	\$ 405,067,885	\$ 415,520,885	\$ 11,576,000	\$ 432,913,000	\$ 444,489,000
	Overall Result	\$ 10,980,000	\$ 401,413,163	\$ 412,393,163	\$ 10,453,000	\$ 430,067,885	\$ 440,520,885	\$ 11,576,000	\$ 457,913,000	\$ 469,489,000

The remaining two tabs of the Commitment Item Summary (shown below) are not required for submittal and are for informational purposes only.

Request by Decision Package

Request Augmentations

COMPLEMENT PLANNING SUMMARY REPORT

This report is generated from the BudgetPrep Complement Input Form for each appropriation (SAP fund) included in the agency's budget request submission. The Complement Planning Summary is used to calculate and to document personnel costs. This information should be prepared using the various tabs of the Complement Input form within the BudgetPrep system. A separate Complement Planning Summary should be prepared for each state appropriation or executive authorization (SAP fund), and all other accounts for which there is an authorized complement or complement is requested. Totals for state, federal, and other funds must agree with the Agency Request totals on the Commitment Item Summary. All dollar, position, and pay period information must be entered to ensure proper calculation. All salary and benefit information, factors, and rates may be subsequently adjusted by GBO, as needed, to reflect such changes as those resulting from collective bargaining.

			Version 40 -	Agency Budget Sub	mission				#NAME?			
			As	of Date 08/15/2022			#NAME?					
				CURRENT	PAY	TOTAL			CURRENT	PAY	TOTAL	
		RATE	POS	PAYROLL	PDs	REQUEST	RATE	POS	PAYROLL	PDs	RECOMMENDED	
	Current Filled	26.0	2,200	\$6,982,195.20	57,226.0	\$181,537,450.00	26.0	0	\$0.00	0.0	\$0.00	
	Filled Adjustments		0		(4,290.0)	(\$752,311.00)		0		0.0	\$0.00	
	Salary Adjustment Factor					\$1,256,865.00					\$0.00	
	TOTAL SALARIES		2,200	\$6,982,195.20	52,936.0	\$182,042,004.00		0	\$0.00	0.0	\$0.00	
	Vacancies/LWOP	26.0	207	\$553,780.50	2,041.0	\$5,428,311.00	26.0	0	\$0.00	0.0	\$0.00	
	Vacant/LWOP Adjustments		3		(182.0)	\$322,384.00		0		0.0	\$0.00	
SALARY	TOTAL VACANT/LWOP		210	\$553,780.50	1,859.0	\$5,750,695.00		0	\$0.00	0.0	\$0.00	
	New Positions		0	\$0.00	0.0	\$0.00		0	\$0.00	0.0	\$0.00	
	Other Personnel Costs					\$0.00					\$0.00	
	Salary Increase					\$0.00					\$0.00	
	Benefits	69.2%				\$129,870,438.00	#DIV/0!				\$0.00	
	Other Adjustments					(\$14,683,887.00)					\$0.00	
	TOTAL SALARIED PAYROLL		2,410	\$7,535,975.70	54,795.0	\$302,979,250.00		0	\$0.00	0.0	\$0.00	
	Current Filled		14	\$29,523.75	364.0	\$767,618.00		0	\$0.00	0.0	\$0.00	
	Filled Adjustments		-12		(312.0)	\$3,962,388.00		0		0.0	\$0.00	
	Salary Adjustment Factor					\$4,092.00					\$0.00	
	TOTAL WAGE		2	\$29,523.75	52.0	\$4,734,098.00		0	\$0.00	0.0	\$0.00	
	Vacancies/LWOP		20	\$29,936.25	78.0	\$152,217.00		0	\$0.00	0.0	\$0.00	
	Vacant/LWOP Adjustments		-15		(65.0)	(\$45,435.00)		0		0.0	\$0.00	
WAGE	TOTAL VACANT/LWOP		5	\$29,936.25	13.0	\$106,782.00		0	\$0.00	0.0	\$0.00	
	Other Personnel Costs					\$0.00					\$0.00	
	Salary Increase					\$0.00					\$0.00	
	Benefits	8.7%				\$422,650.00	#DIV/0!				\$0.00	
	Other Adjustments					\$776,220.00					\$0.00	
	TOTAL WAGE PAYROLL		7	\$59,460.00	65.0	\$6,039,750.00		0	\$0.00	0.0	\$0.00	
				,		,,						
	Transfers In					\$0.00					\$0.00	
	Direct Charges In					\$0.00					\$0.00	
	TOTAL PERSONNEL		2.417	\$7,595,435.70	54,860.0	\$309,019,000.00		0	\$0.00	0.0	\$0.00	
	Federal Transfers Out		,	,,,	,	\$0.00					\$0.00	
TOTALS	Non-Federal Transfers Out					\$0.00					\$0.00	
	Augmentations					\$305,151,000.00					\$0.00	
	Direct Charges Out					\$0.00					\$0.00	
	Personnel					\$3,868,000.00					\$0.00	

<u>The below shown tabs of the Complement Planning Summary are not required for submittal as they are support in creating the Form tab. All information on these tabs are reflective of the BudgetPrep data that was entered into the Complement Input form.</u>

New_Pos	Vacant_Pos	Comp_Adj_Det	Other_Adj_Det	Other_Adj_Rounding	OPC_Det	Benefits	FVLN	saf-gsi_amt	trans_charges_in	trans_augs_charges_out
---------	------------	--------------	---------------	--------------------	---------	----------	------	-------------	------------------	------------------------

NEW POSITIONS REPORT

The data represented in this form is generated from the New Positions and Complement Adjustments tabs of the Complement Input form within BudgetPrep and is included for each appropriation (SAP fund) that has new positions or FTE Transfers within their agency's budget request submission.

This report provides a snapshot of any changes to the agency's authorized complement and is made up of two tabs.

The 'New' tab provides a summary of the new positions included in the agency request while the 'Reason Code 19' tab provides for transfer of FTEs to other appropriation(s). The main difference between the two tabs is that the Reason Code 19 positions already exist.

As seen below, if data is entered, saved, then deleted out in the Complement Input Form the record still exists but the value is shown as zero within the report.

New Tab:

								Budget	310	310
			Funds	Pos Fil, Vac,					Requested Position	Requested Bi-weekly
	Business area	Fund	center	New	Pos	ition		Job	FTE	Amount
81	Executive Offices	105950000	8131120000	Ν	4000007	NEW-11	70810	Spc Invtgr 1	1.00	\$ 2,022.40
81	Executive Offices	105960000	8131310000	Ν	4000007	NEW-11	1100	Clk 1	0.00	\$ 0.00
81	Executive Offices	105960000	8131310000	Ν	4000007	NEW-11	15202	App Dvpr 2	0.00	\$ 0.00
81	Executive Offices	105960000	8131310000	Ν	4000007	NEW-11	Result		0.00	\$ 0.00
81	Executive Offices	105960000	8131310000	Ν	40000015	NEW-21	41450	Juv Crt Cnslt	3.00	\$ 6,943.50
81	Executive Offices	105960000	8131310000	Ν	Result				3.00	\$ 6,943.50

Reason Code 19 Tab: Transfer Authorization

								Budget	310	310
				Pos Fil, Vac,					Requested Position	Requested Bi-weekly
	Business area	Fund	Funds center	New	Pos	ition	Re	eason Code	FTE	Amount
81	Executive Offices	106200015	8169730000	F	40000001	CAJ-	19	Transfer	0.00	\$ 0.00
81	Executive Offices	106200015	8169730000	V	40000001	CAJ-	19	Transfer	0.00	\$ 0.00
81	Executive Offices	106200015	8169730000	Result					0.00	\$ 0.00
81	Executive Offices	106200015	8169730000	F	40000001	CAJ-	19	Transfer	0.00	\$ 0.00
81	Executive Offices	106200015	8169730000	V	40000001	CAJ-	19	Transfer	0.00	\$ 0.00
81	Executive Offices	106200015	8169730000	Result					0.00	\$ 0.00

COMPLEMENT ADJUSTMENTS WORKSHEET

This worksheet must be used to document every adjustment that was done in the Complement Input Form. This includes any changes to filled, vacant, and/or LWOPs. In addition, if there were adjustments to "Other Personnel Costs" or any "Other Adjustments" those must be listed as well.

All adjustments must include an explanation of why the adjustment was done. Below is an example of various adjustments and explanations.

Complement Adjustments Worksheet Template can be found here

BudgetPrep Complement Summary - Adjustments and Explanations

	Y (BUSINESS A ecutive Offices	REA):				SAP Fund: 1012300000	SAP Appropriation Name: General Government Operations
<u>Comple</u>	ement Adjustr	<u>ments Layou</u>	<u>ıt</u>				
SS / WW	Fund Center	Filled (F) / Vacant (V) / LWOP (L)	Reason Code	Reason Code Text	Complement Change	Adjustment Amount with Benefits	Explanation / Calculation
SS	8112345678	Vacant	13	Adjust to Authorized	5	550,000.00	authorization was increased at rebudget; positions not in SAP yet
SS	8187654321	Filled	12	Cross Charges	0	(150,000.00)	to account for positions paid out of this fund but authorized in 1122300000
Other F	Personnel Cos	sts Layout					
SS / WW	Fund Center				Commitment Item	Adjustment Amount with Benefits	Explanation / Calculation
SS	8112345678				6131000	52,156	provides the same level of overtime as previous years
SS	8187654321				6131000	78,453	provides for an increase of \$10,000 over previous year based on the historical trends

Other Adjustments Layout (No Benefits Calculated)

SS /	Fund Center	Reason	Reason Code	Commitment	Adjustment	Explanation / Calculation
ww	Fulla Cellilei	Code	Text	Item	Amount	Explanation / Calculation
SS	8187654321	17 Pa	ayroll Additive	6111000	-20,000 to	account for any additional transfer-out expenses captured on CAJ

INSTITUTION WORKBOOK

The institution workbook should be used to present information about costs by institution and institution population. List each institution name on the title page. The names will automatically carry over onto the other institutional forms. A separate workbook is prepared for each state appropriation that funds more than one institution.

Institution Workbook Template can be found here.

Title Sheet – The title sheet provides input for Business Area, Fund Type, SAP Fund, and Institution Name, which carries forward on to the cost and population tabs.

Institution Workbook Title Sheet

Business Area:	21
Fund Type:	001
Appropriation	10248
Institution 1	Institution name 1
Institution 2	Institution name 2
Institution 3	Institution name 3

Costs by Institution – This tab within the Institution Worksheet is used to show the funding/costs over the Actual, Available, and Budget years. This report is manually updated by the agency using FMB reports for the fiscal year end that the data is referring to. The total of this report should tie back to your requested SFA that is provided within the Budget Request submittal.

BUSINESS AREA:	FUND TYPE:	APPROPPRIATION:
21	001	10248

0	COST BY INSTITUTION							
(D	(Dollar Amounts in Thousands)							
SOURCE		Actua	ul	Availabl	e	Budget		
STATE FUNDS	\$	-	\$	-	\$	-		
FEDERAL FUNDS		-		-		-		
AUGMENTATIONS		-		-		-		
TOTAL	- \$	-	\$	-	\$	-		
INSTITUTION		Actua	ul	Availabl	e	Budget		
Institution name 1								
State Funds	\$	-	\$	-	\$	-		
Federal Funds		-		-		-		
Augmentations		-		-		-		
TOTAL	\$		\$		\$			

Population by Institution - This manual report provides a history of the populations across all institutions.

The below data should correspond with any projected increases and decreases in populations and capacities for that fiscal year.

- Actual year is always "budget year minus two" so this data should be reflective of fiscal year 2022-23.
- Available year is always "budget year minus one" so this data should be reflective of fiscal year 2023-24.
- In this case for budget year, the projected data would be reflective of activity that will occur in fiscal year 2024-25.

BUSINESS AREA:	FUND TYPE:	APPROPPRIATION:
21	001	10248

	Actual Year		<u>Availab</u> Estin		Budgeted Year Projected		
Institutions	Population 20XX-XX	Bed Capacity 20XX-XX	Population 20XX-XX	Bed Capacity 20XX-XX	Population 20XX-XX	Bed Capacity 20XX-XX	Percentage of Capacity 20XX-XX
Institution name 1							N/A
Institution name 2							N/A
Institution name 3							N/A
Institution name 4							N/A



SPECIAL FUNDS AND RESTRICTED ACCOUNT APPENDIX

The following forms should be used to present information on all active Commonwealth special funds as well as applicable General and Budgeted Special Fund restricted accounts.

These forms should include a brief narrative description of the fund and financial information for three actual, available, budget, and four plan years. The budget and plan year estimates should reflect the agency's best estimate of fund activity in comparison with actual and available year information.

SPECIAL FUNDS AND RESTRICTED ACCOUNT STATEMENT

Special Fund Appendix

Special Fund and Restricted Account Cash Flow Template can be found here.

This schedule is prepared on a cash basis. It must be prepared for each appendix special fund as well as General and Budgeted Special Fund restricted accounts included on the agency's Summary by Fund and Appropriation. The basis and format is the same as the statement of cash flow for appendix special funds found in the most recent Governor's Executive Budget. <u>There is an example of the statement on the next page.</u>

The statement should include the fund or account name and narrative at the top of the form. The statement should include three actual years, the current or available year, the requested budget year, and four plan years.

Below provides a brief description of the various terms on the statement.

Cash Balance, Beginning - July 1 of the initial actual year included on the statement as shown in previous Governor's Executive Budgets for appendix special funds. Each successive year is the closing balance from the previous year.

Receipts - Include all cash receipts by major source received or anticipated for each fiscal year.

Total Funds Available - Show the sum of the beginning cash balance and receipts.

Disbursements (by agency) -

Actual Years - List actual cash disbursements against the fund or account by agency.

Available Year - List actual and estimated cash disbursements against the fund or account by agency. For estimated disbursements, all current and prior appropriation or authorization commitments and balances should be assumed to be disbursed within the available year unless otherwise noted. Any estimated surplus of prior or current year appropriations or authorizations should be placed in pending lapse or budgetary reserve, respectively. Budget and Plan Years - List estimated cash disbursements against the fund or account by agency.

Cash Balance, Ending - The difference by column between total funds available and total disbursements.

If the restricted fund is new, or a Special Fund wasn't in the most recent Governor's Executive Budget, please provide a narrative that includes the following information:

1. A brief narrative that includes:

- a. A description of the purpose for which the fund was established.
- b. Identification of revenue sources.
- c. Identification of the purpose for which expenditures are made.
- 2. A brief description of the relationship between this fund and other portions of the agency's budget.
 - a. In addition to other revenue sources, does the fund receive revenues through General Fund appropriations or special fund transfers?
 - b. Are expenditures from this fund reflected in the agency's Summary by Fund and Appropriation?
 - c. What programs and activities are supported by the fund? In what subcategory does this appear?

3. A brief explanation of revenues and expenditures.

- a. What are the significant trends for revenues?
- b. Are fee increases proposed to mitigate projected fund solvency issues?
- c. What are the key factors influencing expenditure levels? Are they formula driven, mandated, etc?

APPENDIX SPECIAL FUND AND RESTRICTED ACCOUNT STATEMENT OF CASH FLOW

COMMONWEALTH FUND OR ACCOUNT

NARRATIVE:

Use the Same Narrative as shown in the last Gov. Budget Book

STATEMENT OF CASH RECEIPTS AND DISBURSEMENTS:

	(Dollar Amounts in Thousands)								
	Actual 20XX-XX	Actual 20XX-XX	Actual 20XX-XX	Available 20XX-XX	Request 20XX-XX	PY1 20XX-XX	PY2 20XX-XX	PY3 20XX-XX	PY4 20XX-XX
Cash Balance, Beginning:									
Receipts:									
Source A									
Source B									
Interest									
Total Receipts									
Total Funds Available									
Disbursements:									
Agency A									
Agency B									
Total Disbursements									
Cash Balance, Ending									

SECTION V

OTHER SEPARATE SUBMISSIONS (if applicable)

This section provides additional information on items that agencies submit outside of the PDF submission but are part of the Budget Request process.

This section will present additional information to assist in providing the below.

- BudgetPrep Verification Report Checklist
- Request For Approval of Federal Funds (RAFF)
- Governors Executive Budget Book Subcategory Narrative(s)
- Capital Budget Definitions and Instructions
- Performance Measures Instructions
- Public Relations Expenditures and Personnel Data Instructions

VERIFICATION REPORT

The Verification Report can be found within the reports folder of Budget Preparation within Analysis for Office (AO). When executed for an agency, it provides various reports that check specific budget details to ensure that the request meets the guidelines stated on the checklist tab.

Agencies are required to submit the excel version of this report alongside the Budget Request PDF when submitting their official request.

There is a variant that is updated regularly within the report to assist with dates and version data. When running this report please use the variant "20XX – Budget Request – Agency" as it will populate all parameters other than Business Area. For informational purposes only, the basis for the dates provided in the variant are listed below.

Calendar Day for Actual Year – The last Monday of the fiscal year that just ended. Calendar Day for Current Year –The most recent Monday in the current fiscal year.

If there is a different result than the standard, but the submission is still correct, please provide a justification in the space provided to explain the difference. Below is a detailed description of each tab within the Verification Report, what each tab is checking, and what the user needs to do to complete the step.

1) Budget Type 1000 Check – This tab is used to check that the amounts entered within BudgetPrep in <u>Budget Type 1000</u> are the same as the amounts that are listed on the SFA. The agency prepares the SFA manually and all amounts and items that are listed in BudgetPrep should be listed on the SFA. In addition, this tab also assists in checking that all appropriations have been entered and rounded to the nearest thousand. <u>This</u> tab has historically been used only for Budget Request.

1R) Budget Type 1000 Check <u>at Rebudget</u> – <u>THIS IS ONLY USED FOR POST-ENACTMENT REBUDGETS</u>. This tab is used to check that the amounts entered within BudgetPrep are the same as the amounts that were appropriated or executively authorized (EA). Not all amounts that have been entered within BudgetPrep will be appropriated or executively authorized; this would apply to most ledger 4/5/6. In addition, this is also a check to ensure that all appropriations are entered and rounded to the nearest thousand.

2a) **Budget Type 2000 Check** – This tab is used to check that the augmentation amounts located in the 4* CIs within <u>Budget Type 2000</u> total or equal the amounts that are listed on the SFA under that corresponding related state and/or appropriation as shown on this tab of the report. Appropriations with augmenting revenues report these amounts either individually or in groups depending on the type of revenues being collected. The SFA needs to identify which CIs that the augmentation represents as shown in the SFA section of the Budget Instructions. Fully augmented appropriations do not need to list both an augmentation and expense number if they are the same, this also applies to most ledger 4/5/6. In addition, this tab also checks that all augmentations are entered and rounded to the nearest thousand. <u>At Rebudget submission this tab will be used as a projection of augmentations to be received and should be reviewed for accuracy and consistency.</u>

2b) **Budget Type 2000 Check; Augmentations are fully offset** – This tab is used to check that the amounts entered within the 4* CIs, have a corresponding amount across the 6* CIs in *Budget Type 2000*, and net to zero. All amounts entered as an augmentation must be fully accounted for with a corresponding expense. The tab is set-up to show the total of the CIs by major object, filtered to show Budget Type 2000. If the bottom line of this report shows anything other than a zero an issue could exist, or justification must be provided.

3) **Budget Type 3000/4000 Check** – This tab is used to check that the amounts entered within the 92* CIs in <u>Budget Type 3000 and 4000</u>, have a corresponding amount across the 6* CIs in <u>Budget Type 3000 and 4000</u>, and nets to zero. All amounts entered in as a 92-Transfer must be fully accounted for with a corresponding expense. This tab is set-up to show the total of the CIs by major object filtered to show Budget Type 3000, 4000. If the bottom line of this report shows anything other than a zero an issue could exist, or justification must be provided.

4) **Budget Type 92-Transfer Check** – This tab is used to check that the amounts entered within the 92* CIs in <u>Budget Type 1000</u>, have a corresponding amount across the 92* CIs in <u>Budget Type 3000 and 4000</u>, and nets to zero. All amounts entered in as a 92-Transfer must be fully accounted for with a corresponding 92* Transfer. Budget Type 3000 is used for federal transfers and should be linked to a corresponding federal appropriation. Budget Type 4000 is used for all non-federal transfers and is used for all non-federal appropriations. The tab is set-up to show the total of the CIs by major object filtered to show Budget Type 1000, 3000, 4000. If the bottom line of this report shows anything other than a zero an issue could exist, or justification must be provided.

5) **Undistributed Amounts Check** – This tab is used to ensure that all the amounts that have been entered on the Complement and CI Planning Input Forms have been distributed to either Budget Type 1000, 2000, 3000 or 4000. If the bottom line of this report shows anything other than a zero an issue could exist, or justification must be provided.

6) Negative Amounts Check – This tab is used to check for all negative CIs within <u>Budget Type 1000</u>. In most cases there should not be any negative CIs on the report except for Cl6111920-Salary Adjustment Factor amount. If any other items are shown then an issue could exist, or justification must be provided.

8) Authorized Vs BudgetPrep: Complement Check – This tab is used to compare the most recent complement data in SAP, to what is being shown within BudgetPrep. If no authorization changes are to occur with the Request or Rebudget, then there should be no red warnings on the tab. If there are warnings and the number is positive, a higher Authorization than FTEs exists within BudgetPrep. Either add the required positions or the Request or Rebudget eliminates or transfers out positions, essentially lowering your authorized complement. If the warning amount is shown as a negative, BudgetPrep has a higher complement than the current authorized. This means either positions need to be removed or New or transferred-in positions exist that will increase your authorized complement. All transfers that change authorized complement, whether in or out, should be entered with reason code 19. This will allow the transfers to appear within the New Position Report. All New or transferred-in(out) positions <u>NEED</u> to show up on the New Positions report.

9) **Average Pay Period Check** – This tab is used to check the average pay periods by fund. In normal circumstances, this should not exceed 26, 26.1, or 26.2 depending on the fiscal year. If a position's FTE is housed in one fund, but another fund is responsible for a portion of the salary, depending on how this is entered into BudgetPrep, this could cause the average pay periods to exceed 26.2. If any red warnings are shown then an issue could exist, or justification must be provided.

REQUEST FOR APPROVAL OF FEDERAL FUNDS (RAFF)

An agency needs to provide a RAFF for all federal and federal subgrant appropriations that are included within the budget request. The RAFF provides a summary of the different types of funding that include the appropriated funding for the Actual Year and Available Year, as well as the requested appropriated funding in the Budget Year. This includes any subgrants that are anticipated to occur in the Budget Year.

RAFFs should be provided in Excel form to the agency's GBO analyst and division manager with all other back-up that is not part of the official PDF submittal.

Please reference the below links for the RAFF Procedures and Template:

RAFF Procedures

RAFF Template

GOVERNOR'S EXECUTIVE BUDGET BOOK SUBCATEGORY NARRATIVE

(If applicable)

The subcategory narrative statements from the prior Governor's Executive Budget will be provided to each agency by GBO in Microsoft Word format. Agencies are to review the subcategory narratives and update any website links and obsolete text. Any proposed changes to the narratives should be done via tracked changes in the document.

These narratives are to be kept general in nature. Agencies are not to perform wholesale rewrites of this information. Any program areas an agency would like to highlight should be accessed by an end user via links to the information on the agency website. Any questions should be directed to your GBO analyst.

SAP master data contains the association of the appropriation to a subcategory by the functional area coding. BudgetPrep will use this functional area to report by subcategory.

The subcategory analysis included in the budget provides concise information about the services provided and the activities conducted to meet the objective of each program. Information concerning program measures and changes in program performance measure data is highlighted in the program measure section of the subcategory presentation. Agencies should assure that the narrative is consistent with the program performance measure data.

It is expected, however, that agency budget requests will provide more detailed explanations and analysis for each subcategory than the Governor's Executive Budget.

CAPITAL BUDGET SUBMISSION

This section presents detailed information on the capital budget request of the agency.

The Capital Budget submission is to be prepared in Excel using the template provided on the Office of the Budget intranet website.

DEFINITIONS AND INSTRUCTIONS

DEFINITIONS

Capital Project: Any building, structure, facility, equipment, physical improvement, or land purchase where the project has an estimated useful life of not less than five years but preferably 15 years or longer and has an estimated financial cost greater than \$100,000.

Dollar Guidelines in "Capital" and "Maintenance and Repair" definitions:

1. All new construction, land acquisition, or renovations to existing structures (including areas within a facility) which change the use, function, or increase the usefulness with a cost of \$600,000 or more must be budgeted as Capital Improvements. These projects are submitted in a capital budget request.

2. Major rehabilitation projects to existing capital assets, costing more than \$600,000, which do not change use or function but constitutes a betterment or improvement over the original facility, are to be budgeted as Capital Improvements.

3. Minor capital construction costing between \$100,000 and \$600,000 is to be included in the general operating budget and appropriately classified under maintenance, repairs, or fixed assets.

Capital Budget Submission: Along with the operating budget requests sent by agencies in October of each year, the capital budget submission includes capital projects for which an agency would like to request funding in general operating budgets or see included in the next capital itemization bill.

Capital Itemization Bill: A piece of legislation, usually several hundred pages long, that includes capital projects that need to be approved for funding. The initial draft of the bill is created by GBO based on each agencies capital budget submission and introduced by a member of the General Assembly. During the legislative process, agencies are permitted to submit changes (amendments) to the bill. GBO is responsible for organizing any changes and drafting a comprehensive amendment. Legislators can also add projects that they deem appropriate through an amendment. Itemization bills generally occur every two years.

Funding Type: Capital Projects can be funded through bond proceeds or current revenues. In some cases agencies may request that a project be listed as bond funded or current revenue funded so both options are available. Projects that are funded through bond proceeds must be included in a Capital Itemization Bill. Capital projects that are requested to be funded from current revenues must be submitted to GBO and presented in the Governor's Executive Budget.

Itemized Capital Project: A capital project that has been included in an itemization bill passed by the General Assembly and signed by the governor. Once the itemization bill is signed, the project is authorized to be released and funded through bond proceeds. Capital projects funded with current revenues are itemized in the Governor's Executive Budget.

Unallocated Funds: Unused project authorization which becomes available when a) a project is completed, b) a project is canceled. Any unexpended authorization remaining in the project's allocation/allotment under either of the above two conditions are transferred to the Unallocated Funds Account to be used for inflation adjusted costs as described in Act 45.

CATEGORIES OF CAPITAL PROJECTS

Public Improvement Projects (PIP): Includes all types of new building and renovation projects. Also included are nonstructural improvements and the acquisition of land. Most of these projects are designed and constructed through the Department of General Services; however, the Department of Conservation and Natural Resources, the Department of Environmental Protection, and the Department of Transportation also administer their own projects.

Public Improvement – Original Furniture Fixtures and Equipment Projects: Provide for the equipping of newly completed public improvement projects by purchasing original furniture fixtures and equipment through the Department of General Services.

Transportation Assistance Projects: These projects include a) the purchase of rolling stock and construction of improvements of facilities operated by mass transportation agencies; and, b) the acquisition, construction, and equipping of rural and intercity common carrier surface transportation systems and air transportation systems. These projects are administered through the Department of Transportation.

Redevelopment Assistance Projects (RACP): Grants for the acquisition and construction of regional economic, cultural, civic, recreational, and historical improvements.

Flood Control Projects: Works and improvements to prevent floods and regulate the flow of rivers and streams. These projects are administered by the Department of Environmental Protection.

Highway and Bridge Projects: Includes the design, purchase of right-of-way, construction, reconstruction, and other improvements to highways and bridges on the state highway system. These projects are designed and constructed through the Department of Transportation.

CAPITAL BUDGET SUBMISSION INSTRUCTIONS

The forms and schedules provided in these instructions must be completed so that every proposed capital project is documented and justified. Complete documentation and justification is emphasized because of its importance in determining which projects will be included in the Governor's Executive Budget and in the proposed Capital Itemization Bill. Projects which are poorly justified or lack justification cannot be given serious consideration. All capital project requests must be listed in priority order and all schedules completed for each project.

Agencies should complete the Capital Template found on the Office of the Budget intranet website <u>Budget and Rebudget Submissions</u>. Files are found in the templates folder.

IMPORTANT NOTE: Regardless of Funding Type (bond, bond/current revenue, or current revenue) all new capital projects must be submitted to GBO to assure proper itemization. All capital project costs requested in the agency's budget submission must be itemized in this year's Governor's Executive Budget.

Agencies under DGS project oversight should send projects that need to be itemized in the next Capital Itemization Bill to DGS AND GBO.

Bond or Bond/Current Revenue Projects New Projects Tab: This tab should include new projects that have not been included in a previous Capital Itemization Bill.

Current Revenue Projects New Projects Tab: This tab should include all capital projects that are requested to be funded solely by current revenues as included in the agency's operating or fixed asset budget submissions. These can be new projects or projects already underway through itemization in a prior Governor's Executive Budget.

Additional Funds for Itemized Projects Tab: This tab should include projects that were included in a previously enacted Capital Itemization Bill but require additional funding for expanded scope.

These additional funding requests will need to be itemized separately in the next Capital Itemization Bill. Provide the DGS Project Number as well as the Act Number in which the project was originally itemized.

Forecast of Future Project Itemizations Tabs: These tabs should include projected itemizations for the agency capital budget requests for the four planning years following the budget request year. Future itemizations in these tabs should include projects anticipated to use bond and current revenues.

Examples can be found in the Capital Budget Template, within the "Examples of Submissions" tab, found on the Office of the Budget intranet website Budget and Rebudget Submissions or on the OB website: Budget Instructions and Agency Templates (pa.gov).

PERFORMANCE MEASURES – INSTRUCTIONS

Please contact the Bureau of Performance, Revenue, and Program Analysis within the Governor's Budget Office (GBO) with any questions with this separate submission.

Pennsylvania's budget allocates revenue by agency program. The annual budget process is an opportunity for agencies to advocate for program funding. Agencies should clearly define the intended results of their programs by setting goals, link these goals to measurable objectives, and identify performance measures that track progress toward objectives.

Agency budget requests should be clearly linked to these objectives so that decision makers can easily understand how funding decisions are likely to impact agency goals and enterprise-wide priorities. Similarly, performance measures reported on an agency's budget measure page should clearly communicate the program's progress toward achieving its goals.

Furthermore, a program's measures should align with the Governor's Goals, as well as the agency's current strategic plan and/or performance management system. GBO has identified Agency Budget Measure Contacts within Governor's jurisdiction agencies who are familiar with the agency strategic plans and agency performance management systems. A list of Agency Budget Measure Contacts is included in this Appendix.

When preparing their performance measures, agency fiscal offices should coordinate with their Agency Budget Measure Contact to ensure that recommended budget book measures reflect major agency activity and align with the agency's current strategic direction.

Agencies are encouraged to refer to GBO and their Agency Budget Measure Contact as resources for helping to further integrate budgeting and performance management, with the aim of continuously improving the results that are delivered to customers.

The agency's <u>SharePoint site</u> will be used to input performance measure data for each program. A story page will be hosted on <u>Open Data</u> <u>PA</u> based on the agency's program measure values and the agency-provided narrative describing the measures. The narrative content to be used on the story page can be entered on the agency's <u>SharePoint site</u>. A Letter of Authorization must be completed by the agency and GBO approvers prior to the initial publication of the agency's story page. The authorization process will only need to be repeated in future years if there are substantial changes to program measures.

Comprehensive outcome measures (i.e., indicators of the results or benefits of a program or activity rather than counts) are generally best for measuring progress toward objectives.

Measures that are important to the agency but do not link to strategic goals should be hyperlinked in the narrative portion of the budget book to direct the user to the location of that data.

Agencies are encouraged to work closely with GBO on selecting their budget book measures. Prior to the budget request submission deadline, agencies should update the values of their performance measures on their respective <u>SharePoint site</u>. GBO will work with agencies to adjust their budget book measures as the Governor's Executive Budget document is finalized.

Summary instructions for updating this year's budget book measures are as follows:

- 1. Consult with Agency Budget Measure Contact to align agency's budget request, program objectives, and performance measures with the agency's strategic direction.
- 2. Agency Budget Measure Contact should partner with their budget staff to secure the necessary performance measure data for their page.
- 3. The deadline for entering performance measure data into the site is **October 11, 2023**. Narrative content, which will ultimately be approved by GBO, <u>must accompany each performance measure</u>, and be submitted concurrently with the performance measure data. The approval process for all open datasets and story pages must be completed by **January 10, 2024**.
- 4. Following the performance measure data submission, the Agency Budget Measure Contact should coordinate with GBO to make any necessary adjustments to their performance measure data prior to the finalization of the Governor's Executive Budget document.
- 5. A draft of each agency story page will be created and shared with relevant agency staff prior to its review and ultimate approval by GBO.

AGENCY BUDGET MEASURE CONTACTS					
Agency	Contact Name	Contact Email			
Executive Offices					
Council on the Arts	Shari Yiengst	syiengst@pa.gov			
Human Relations Commission	Shari Yiengst	syiengst@pa.gov			
State Inspector General	Sheila Plymire	splymire@pa.gov			
Office of Administration	Shari Yiengst	syiengst@pa.gov			
Office of the Budget	Shari Yiengst	syiengst@pa.gov			
Juvenile Court Judges' Comm	Robert Tomassini	rtomassini@pa.gov			
Aging	Stephanie Cole	stcole@pa.gov			
Agriculture	Tracee Gotwalt	tgotwalt@pa.gov			
Attorney General	Marguerite Quinn	mquinn@attorneygeneral.go			
Banking and Securities	Brenda Young	breyoung@pa.gov			
Comm on Crime and Delinquency	Beth Romero	eromero@pa.gov			

AGENCY BUDGET MEASURE CONTACTS (continued)					
Agency	Contact Name	Contact Email			
Community and Econ Dev	Colin Parry	coparry@pa.gov			
Conservation and Natural Resources	Cynthia Thomas	cyntthomas@pa.gov			
Corrections	Nicolette Cawley	ncawley@pa.gov			
Drug and Alcohol Programs	Kelly Primus	kprimus@pa.gov			
Education	Jessica Sites	jesites@pa.gov			
Emergency Management Agency	Dave Wightman	dwightman@pa.gov			
Environmental Protection	Neil Bakshi	nebakshi@pa.gov			
Fish and Boat Commission	Kristy Wilson	kriwilson@pa.gov			
Game Commission	Ronald Gensil / Dan Dunlap	rgensil@pa.gov			
General Services	Madeline Williams	madewillia@pa.gov			
Health	Andrea Race	anrace@pa.gov			
Higher Education Assistance Agency	Stephanie Suran	stephanie.suran@pheaa.org			
Historical and Museum Commission	Howard Pollman	hpollman@pa.gov			
Human Services	Gloria Gilligan / Bob Molnar	<u>ggilligan@pa.gov</u>			
Infrastructure Investment Authority	Kyle Mooney	kmooney@pa.gov			
Insurance	Anu Upadhyaya	anupadhyaya@pa.gov			
Labor and Industry	Tiffany Ebersole	tifebersole@pa.gov			
Liquor Control Board	ljeoma Ezekoye "EJ"	<u>iezekoye@pa.gov</u>			
Military and Veterans Affairs	Scot Albert	scalbert@pa.gov			
Milk Marketing Board	Keith Hay	<u>khay@pa.gov</u>			
Public School Employees' Retirement System	Beverly Weingard	bweingard@pa.gov			
Public Utility Commission	Amy Zuvich	azuvich@pa.gov			
Revenue	Soniya Marathe	smarathe@pa.gov			
State	Richard Bennett	richbennet@pa.gov			
State Employees' Retirement System	Sara McSurdy / Tom Inners	smcsurdy@pa.gov			
State Police	William Box	wibox@pa.gov			
Transportation	Chuck Zimmerman	czimmerman@pa.gov			

PUBLIC RELATIONS EXPENDITURES AND PERSONNEL DATA

Public relations expenditures must be reported in accordance with section 613(4) of the Administrative Code of 1929 (71 P.S. §233). Pursuant to section 613(4) of the Administrative Code of 1929 (71 P.S. §233), the Governor's budget shall list as a single, separate line item for each administrative agency, board, and commission the amount that the Governor recommends being appropriated for the ensuing fiscal year for public relations.

Public relations expenditures are the cost of preparation, presentation, and distribution of advertising, publications, radio tapes, television films and tapes, and media releases as well as all compensation, including fringe benefits; all travel, meal, lodging, and similar expenses; the cost of purchasing new equipment and supplies; the cost of leasing offices and equipment; the cost of purchasing material, including newspapers, magazines, movies, films and tapes; the cost of using wire service equipment; and all other similar public relations expenditures.

- (1) Public Relations Expenditure Report The completed report must:
 - (a) Reflect public relations expenditures by commitment item for each appropriation that includes such expenditures
 - (b) Include a summary by commitment item for all appropriations
 - (c) Reflect the actual encumbrances, expenditures, and available balances as of June 30, 2023 for public relations in the prior fiscal year
 - (d) Include estimates for current fiscal year public relations expenditures, based on the approved or submitted rebudget
 - (e) Include contact information
- (2) Personnel Data Report

The completed report must:

- (a) Be presented as of September 30; do not anticipate or reflect personnel or salary changed after September 30 or alter the prior year data shown
- (b) Be presented by SAP appropriation
- (c) Include vacant authorized positions at their minimum biweekly salary
- (d) Explain additions or deletions from the prior year
- (e) Show positions and individuals only once under the SAP appropriation to which they are assigned within the Office of Human Resources, even if they are funded from other sources. Footnote other funding sources
- (f) Show the percentage of an individual's time devoted exclusively to public relations and explain changes from the prior year's report
- (g) Show the percentage of an individual's salary devoted exclusively to public relations and explain changes from the prior year's report

Further instructions and templates will be provided to agency fiscal officers by October 2, 2023.